UNITED STATES SECURITIES AND EXCHANGE COMMISSION

Washington, D.C. 20549

FORM 6-K

REPORT OF FOREIGN PRIVATE ISSUER PURSUANT TO RULE 13a-16 OR 15d-16 UNDER THE SECURITIES EXCHANGE ACT OF 1934

FOR THE MONTH OF NOVEMBER 2023

COMMISSION FILE NUMBER 001-39081

BioNTech SE

(Translation of registrant's name into English)

An der Goldgrube 12
D-55131 Mainz
Germany
+49 6131-9084-0
(Address of principal executive offices)

Indicate by check mark whether the registrant files or will file annual reports under cover Form 20-F or Form 40-F: Form 20-F 🗵 Form 40-F 🗆
Indicate by check mark if the registrant is submitting the Form 6-K in paper as permitted by Regulation S-T Rule 101(b)(1): \Box
Indicate by check mark if the registrant is submitting the Form 6-K in paper as permitted by Regulation S-T Rule 101(b)(7): \Box

DOCUMENTS INCLUDED AS DADT OF THIS FORM & K

DOCUMENTS INCLUDED AS PART OF THIS FORM 6-K	
On November 7, 2023, BioNTech SE is hosting a second edition of its Innovation Series Day, providing an update on BioNTech's clinical progress across its pipeline and a deep dive into scienti and technological innovations from its research engine. The presentation is attached hereto as Exhibit 99.1.	fic
and technological innovations from its research engine. The presentation is attached hereto as Exhibit 99.1.	

SIGNATURE

Pursuant to the requirements of the Exchange Act, the registrant has duly caused this report to be signed on its behalf by the undersigned, thereunto duly authorized.

BioNTech SE

By: /s/ Dr. Sierk Poetting

Name: Dr. Sierk Poetting Title: Chief Operating Officer

Date: November 7, 2023

EXHIBIT INDEX

<u>Exhibit</u> <u>Description of Exhibit</u>

99.1 <u>Innovation Series Day 2023 Presentation</u>





This Slide Presentation Includes Forward-Looking Statements

This presentation contains forward-looking statements within the meaning of the Private Securities Litigation Reform Act of 1995, as amended, including, but not limited to, statements concerning: BioNTech's colorior alto also of BioNTech's COVID-19 vaccine, referred to as COMIRNATY® where approved for use under full or conditional marketing authorization, in territories controlled by BioNTech's partners; the rate and degree of market acceptance of BioNTech's COVID-19 vaccine and, if approved, BioNTech's investigational medicines; expectations regarding anticipated changes in COVID-19 vaccine demand, including changes to the ordering environment, seasonality and expected regulatory recommendations to adapt vaccines to address new variants or sublineages; the initiation, timing, progress, results, and cost of BioNTech's research and development programs, including those relating to additional formulations of BioNTech's covince and BioNTech's current and future preclinical studies and clinical trials, including statements regarding the timing of initiation and completion of studies or trials and related preparatory work and the availability of results; our expectations with respect to our intellectual property; the impact of the Company's collaboration and itinensing agreements; the development of sustainable vaccine production and supply solutions and the nature and feasibility of these solutions; and BioNTech's estimates of commercial and other revenues, cost of sales, research and development expenses, sales and marketing expenses, general and administrative expenses, capital expenditures, income taxes, net profit, cash, cash equivalents and security investments, shares outstanding and cash outflows and share consideration. In some cases, forward-looking statements contain these words. The forward-looking statements in this presentation are neither promises nor guarantees, and you should not place undue relative solution. "Trends "'relative," "believes," "estimates," "believes," "estimates," believes," "estimat

BIONTECH

Initiovation ochos 2020 / igenaa		Innovation	Series	2023	Agenda
----------------------------------	--	------------	--------	------	--------

2 3 4	The BioNTech Approach to Innovation Al Capabilities and Projects	9:05 AM 9:25 AM
	Al Capabilities and Projects	9:25 AM
4		
	Our Multi-Platform Oncology Strategy	9:35 AM
5	Our Growth Strategy	10:00 AM
		Break (10 mins)
6	Novel Backbones: Next-Generation ADCs and Immunomodulators	10:35 AM
7	Solid Tumor Cell Therapy	12:00 AM
8	mRNA Cancer Vaccines	12:15 PM
9	Path to Value Creation	12:30 PM
10	Closing Remarks and Q&A	12:40 PM
7 8	5 7 3	Novel Backbones: Next-Generation ADCs and Immunomodulators Solid Tumor Cell Therapy mRNA Cancer Vaccines Path to Value Creation

Innovation Series 2023 – BioNTech Team

Prof. Ugur Sahin, M.D. Chief Executive Officer, Co-founder



Karim Beguir Chief Executive Officer, InstaDeep



Prof. Ilhan Celik, M.D. Vice President, Clinical Developme



Michael Wenger, M.D. Vice President, Clinical Development







2

The BioNTech Approach to Innovation

Prof. Ugur Sahin, M.D. CEO and Co-founder



We Made History

The fastest vaccine development in the history of medicine¹

The strongest launch of any pharmaceutical product²

Saved lives and impacted the global economy

>4 billion doses of BNT162b2 shipped

>170 countries and territories3



Millions of cases of severe illness or death likely averted

Trillions of dollars of global economic impact4



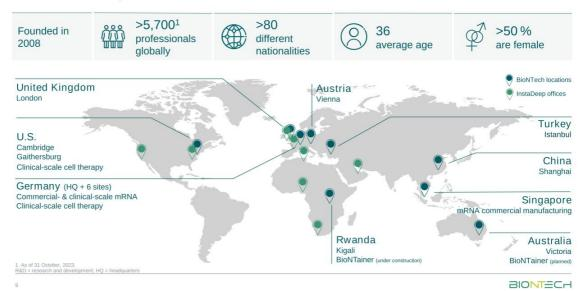
A Global Immunotherapy Leader

Leadership in COVID-19 vaccines development	Healthcare and social responsibility	Innovative and diversified pipeline	Innovation at scale
Building and expanding a long- term and successful COVID-19 franchise	Contributing to democratizing access to novel medicines around the globe	Developing an innovative pipeline with a focus on oncology and infectious disease	Aiming to establish a dedicated multi-product oncology company
>60%1 market share	40%1 of doses delivered to low- and middle-income countries in 2023	11 ² ongoing phase 2 and 3 trials	>5,700¹ employees globally

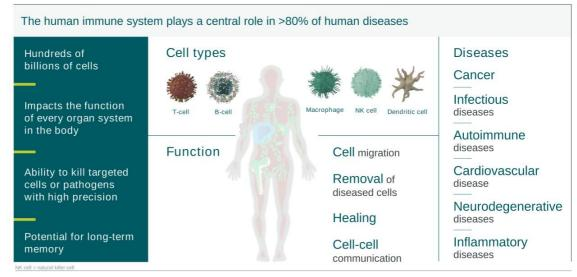
1. As of October 1, 2023; 2. As of October 24, 2023.



BioNTech Today



— Harnessing the Full Power of the Immune System to Fight Human Diseases



Focused on Five Innovation Pillars



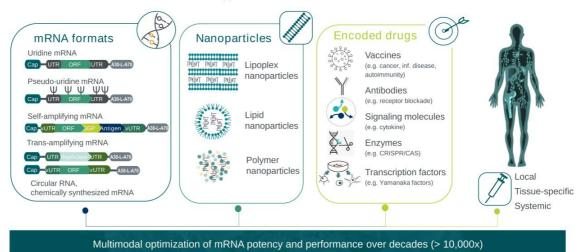
Al = artificial intelligence; ML = machine learning.

Multi-Technology Innovation Engine

12



— mRNA 2023: A Broad Technology Toolbox



Holtkamp et al. Blood 2006; Kuhn et al. Gene Therapy 2010; Sahin, Türeci & Kariko Nat Drug Discovery 2014; Vogel et al. Mol Therapy 2018; Beissert et al. Mol Therapy 2020.



Our Innovation Approach To Manufacturing Challenges

Delivery at Large Scale



BioNTech Manufacturing Facility in Marburg Annual has manufactured mRNA drug substance for 1.6 billion doses

Tailoring & Customization



Digitized manufacturing of individualized mRNA vaccines
Turnaround time 4-6 week

Democratizing access to novel technologies



BioNTainer: Mobile GMP manufacturing units

GMP = Good Manufacturing Practic



Al's Unprecedented Impact on Science and Medicine

Advances in Computing Power & Algorithms

Leap in LLMs/ Reinforcement Learning

AGI expected to arrive in 2024 -

Bioapplication supported by Data Explosion

Speed up clinical trials through more efficient recruitment and matching of study participants and more comprehensive analyses of the



AlphaFold2 - structure prediction

de novo protein design

· 144; + 15







AGI is expected to impact medical education and clinical inquiry, beyond public health and hospital operations

Create synthetic control groups by matching historical data to target trial enrollment

criteria

Accelerate drug discovery

including de novo molecular design and optimization and structure-based drug design



Prediction of protein structure is near experimental accuracy by AlphaFold2. De novo protein design solutions introduced

金品建筑

The New England journal of medicine vol. 388,13 (2023): 1201-1208. Nature 605, 551-560 (2022). Nature 596, 583-589 (2021). Al, artificial intelligence: ML, machine learning; LLMs, large language models; AGI, a ficial general intelligence



Our Goals for AI

Al enabled drug and target discovery Personalized medicines Lead Optimize mRNA structure and function structure Super-fast genome analysis (m) Discovery and de novo design of TCR Discovery and optimized design of antibodies Individualized mutanome Powered by data analysis and cutting-edge AI & ML technologies Fully scalable, automated engineering of RiboCytokines And RiboMabs Protein design Neoantigen prediction SARS-CoV-2 variant monitoring and immunogen design Customized and synthetic endolysins for Automated and digitalized manufacturing infectious diseases

Al = artificial intelligence; ML = machine learning; mRNA = messenger ribonucleic acid; TCR = T cell receptor-engineered; SARS-Cov-2 = severe acute respiratory syndrome coronavirus 2

Accelerate and Enhance BioNTech's Al Vision

Fully leverage the power of computational science & Al Provide high-quality designs to develop next-generation products with a more efficacious or safer profile Speed up workflows to develop novel therapeutics & vaccine product candidates Scale up our capability by fully digitalized automation throughout the whole drug discovery, e.g., high-throughput sequencing, target identification, candidate design and optimization, clinical development and manufacturing


Successful collaboration over past three years

Ensure close teamwork at project level

Define high priority projects

Keep integrity of InstaDeep

Al Capabilities and Projects Karim Beguir CEO, InstaDeep



Our AI Capabilities



300+ AI Experts

From AI researchers to ML engineers and ML Ops experts, our team has critical size, depth, and a differentiated ability to attract talents in EMEA.



Supercomputing Assets

Our proprietary GPU cluster in the UK (500 petaflops expected 2024), is optimized for high performance computing and fully managed by our Aichor software platform.



Al Research Capabilities

Strong contributor to major Al conferences (NeurIPS, ICLR etc.), workshops and journals. 25 publications in 2023, in ML for Biology and Al Decision-Making.



Frontier LLMs

Proprietary high-efficiency libraries for advanced Large Language Model (LLM) training, supporting R&D efforts and biologyfocused generative AI.



Large Scale Optimization

Distributed, scalable reinforcement Learning (RL) and combinatorial optimization algorithms. 5 reference JAX frameworks released.



Quantum Machine Learning

Pioneer in Quantum Machine Learning incl. publications in Nature journals, collaborations (NPL, Cambridge, IBM) and commercial partnerships.



Software Productization

Converting technology powered by our Al innovation into user-friendly, scalable software products integrated with our compute infrastructure and the Cloud.

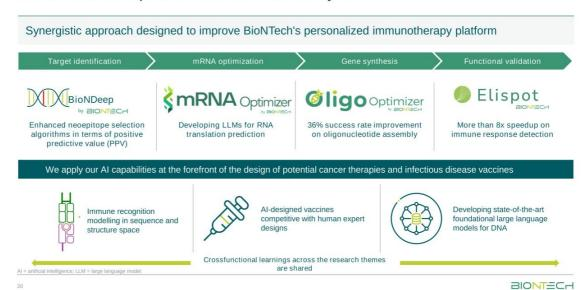


Simulation Expertise

Physically realistic representations of complex environments, optimized for speed, including GPU-accelerated Molecular Dynamics in biology.

Al = artificial intelligence, ML = machine learning, EMEA = Europe, Middle East, India & Africa, GPU = Graphics Processing Unit; NeuriPS = Neural Information Processing System; ICLR = International Conference on Learning Representations, NPL = National Physical Laboratory,

End-to-End Therapeutics Platform Powered by AI



Gene Synthesis

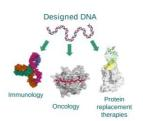


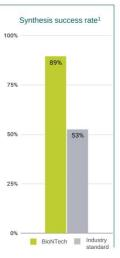
DNA is the language of biology, and the starting material for a huge range of bioproducts. Creation of long DNA molecules is complex. Assembly PCR builds complete molecules from carefully designed fragments. However, failure is common and costly.

Our AI optimization algorithms improve the success rate of this process by 36 absolute percentage points over the industry standard. Our innovation has been embedded into a software platform that unlocks BioNTech's capacity for large scale experiments, reducing failure rates by ~5x and increasing successful design throughput by 68 percentage points over the same hardware.









Results from April 2022 internal evaluation; data on file.
 PCR = polymerase chain reaction; AI = artificial intelligence

21

Functional Validation

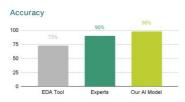


Al-powered platform for ELISpot experiments classification

The ELISpot project streamlines the categorization of experimental results by classifying them into one of three distinct outcomes: those showing no immune response, those exhibiting a positive immune response, and those that are not evaluable. We built an Al product to offer a superior and reliable alternative to traditional manual labeling methods, enhancing accuracy and efficiency of ELISpot assessments.

Al classification accuracy:

- Our AI product: 98%
- Human-level performance: 90%
- Previous tool: 73%



Efficiency improvements:

- Manual process: 8x faster within the ELISpot app
- Full AI automation: 40x faster

Time to evaluate a batch of experiments [hr] 8 6 4 2 0 Manual without the Elispot App Manual with the App

Overall process optimization:

 Al evaluates 97% of experiments, leaving only 3% for experts to review

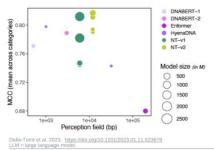


Data on file. Al = artificial intelligence; EDA = electronic design automation

Nucleotide Transformer: State-of-the-Art LLM for DNA

The Nucleotide Transformer is our collection of language models tailored for DNA developed in collaboration with TUM and Nvidia. The models have been trained on reference genomes from more than 850 species at large scale and are currently the state-of-the-art LLM for genomics. They have been evaluated against many competitors on a large range of tasks including splice site prediction, enhancer activity prediction and epigenetic marks predictions.


Comparison to other LLMs for genomics Enformer, DeepMind, Nature Methods HyenaDNA, Stanford, NeurIPS



and deleteriousness prediction

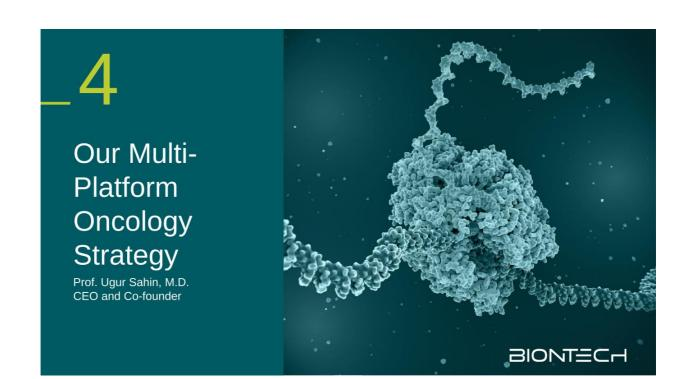
Landscape of the tasks performed by the nucleotide transformer

from chromatin accessibility, to splice site detection

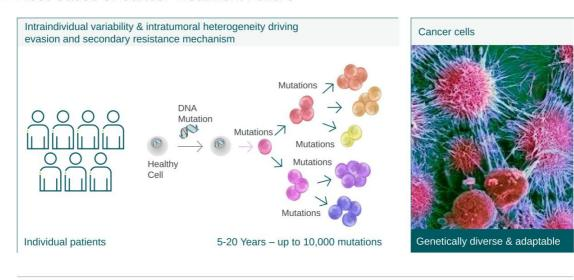


Comparison to SpliceAl Illumina, Cell

	PR-AUC	Top-k
NT-Multispecies (2.5B) -	0.98	0.95
SpliceAI-10k -	0.98	0.95
SpliceAI-6k -	0.92	0.86
GeneSplicer -	0.23	0.30
NNSplice -	0.15	0.22
MaxEntScan -	0.15	0.22



— Root Cause of Cancer Treatment Failure



Our Oncology Strategy

Vision

Address the continuum of cancer treatment

Bring novel therapies to cancer patients and establish new treatment paradigms

Open up novel options to combine platforms and therapies

Strategy

Portfolio strategy covering compound classes with synergistic mechanism of actions

- Immunomodulators
- · Targeted therapies
- · Personalized mRNA vaccines

Programs across a wide range of solid tumors and stages of treatment

Programs with first-in-class and / or best-in-class potential

Unique therapeutic combinations

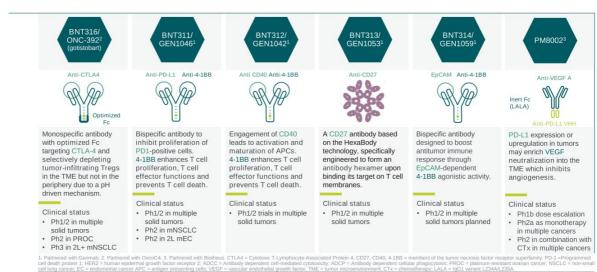
Towards a Potentially Curative Approach to Cancer: Differentiated Combinations of Multiplatform Assets

Immunomodulators We built a modality agnostic armamentarium to focus on the most relevant and crucial IO pathways **Immunomodulators** Novel checkpoint inhibitors Targeting different but complementary players in the complex cancer immunity cycle to promote a thorough and durable anti-tumoral effect cytokines, immune agonists Targeted therapy Space for mRNA cancer vaccines Eliminate polyclonal residual disease with individualized vaccines for potential long-term impact Potent and precise therapies to rapidly reduce tumor burden curative approaches Efficacy across the entire disease continuum including late lines Targeted **mRNA** Polyspecific activity by targeting multiple antigens at once therapy vaccines ADCs, CAR-T, TCR-T, Small molecules

CAR = chimeric antigen receptor; ADC = antibody-drug conjugate; IO = immuno-oncology; TCR-T = T-cell receptor engineered T cell.



Well-Positioned in Immuno-Oncology with Therapeutic Candidates Across Multiple Tumors





— ADCs: The Next Wave of Transformation in Oncology

ADCs are expected to replace chemotherapy Overall survival Risk of death was reduced by 36% in patients who received Trastuzumab Deruxtecan ADC + IO are expected to become a new standard Overall survival Risk of death was reduced by 53% in patients who received EV + Pembrolizumab Deruxtecan ADC + IO are expected to become a new standard Overall survival Risk of death was reduced by 53% in patients who received EV + Pembrolizumab Deruxtecan Flysician's choice Physician's choice Physician's choice Physician's choice ASCO 2022 standing ovation for T-Dxd (Destiny Breast-04), breast cancer ASCO 2022 standing ovation for T-Dxd (Destiny Breast-04), breast cancer

ADC development is practice-changing in oncology

ASCO 2022 Trastuzumab Derustecan vs. Chemotherapy, N Engl. J Med 2022;387:9-20. Enfortumab Vedotin, + Pembroiizumab vs. Chemotherapy, Powles TB, et al. EV-302/KEYNOTE-A39. Open-label, randomized phase 3 study of enfortuma vedotin in combination with pembroiizumab (EV-P) vs. chemotherapy (chemo) in previously untreated locally advanced metastatic urothelial carcinoma (la/mUC), ESMO Congress 2023.

ADC = antibody-drug conjugate: EV = enfortumal vedotin, 10 = immuno-oncolosu.

BIONTECH

ADCs: The Innovation Cycle is Just Beginning

BioNTech is driving the development of next-generation ADCs

Distinguished ADC linker technology

- Stability improving safety profile
- Higher efficacy
- Novel mechanisms of actions
- Tumor specific activation
- Improved and novel payloads

- Novel targets and novel epitopes
 Targeting broader spectrum of tumors
 Higher specificity

BioNTech plans to develop ADCs against novel targets

Antibody Binds to a specific antigen on the surface of cancer cells Payload
• Highly potent cytotoxic compounds Linker Conjugates the payload to the antibody

Our deep understanding of ADC targets and immunology distinctively positions us to consolidate and maximize the substantial therapeutic window offered by the next-gen ADC technology

ADC = antibody-drug conjugate



— Clinical stage ADC Programs



1. Parmered with DualityBio: 2. Partnered with MediLink: The completion of the agreement is subject to customary closing conditions, including clearance under the Hart-Scott-Rodino ("HSR") Antitrust Improvements Act. ADC = antibody-druo conjugates: DAR = druot-in-antibody ratio. IHER23 = human enddermal crowth factor recording 13: TROP2 = tronoblabat cell-surface antibode 2: ImBC = metastatib treast cancer.

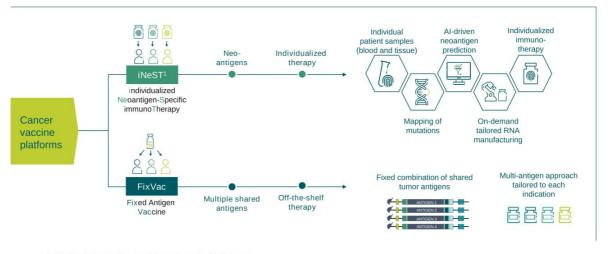
Towards a Potentially Curative Approach to Cancer: Differentiated Combinations of Multiplatform Assets

Immunomodulators We built a modality agnostic armamentarium to focus on the most relevant and crucial IO pathways **Immunomodulators** Novel checkpoint inhibitors Targeting different but complementary players in the complex cancer immunity cycle to promote a thorough and durable anti-tumoral effect cytokines, immune agonists Targeted therapy Space for mRNA cancer vaccines Eliminate polyclonal residual disease with individualized vaccines for potential long-term impact Potent and precise therapies to rapidly reduce tumor burden curative approaches Efficacy across the entire disease continuum including late lines Targeted **mRNA** Polyspecific activity by targeting multiple antigens at once therapy vaccines ADCs, CAR-T, TCR-T, Small molecules

CAR = chimeric antigen receptor; ADC = antibody-drug conjugate; IO = immuno-oncology; TCR-T = T-cell receptor engineered T cell.



mRNA Cancer Vaccines May Become the Next Tangible Transformation in Oncology

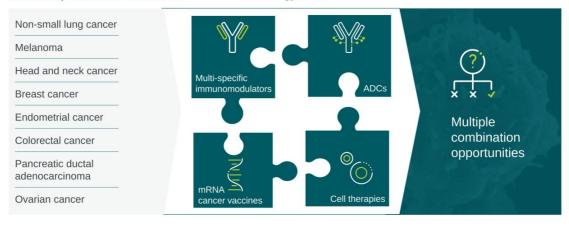


iNeST is being developed in collaboration with Genentech, a member of the Roche Group AI = artificial intelligence.

Potential to Address Numerous Cancer Types Through the Combination of Synergistic Modalities

Disclosed phase 2 and 3 indications

Technology toolkit



ADC = Antibody-drug conjugate



Advancing Towards Our Vision

Globally marketed COVID-19 vaccine franchise

20 programs in 30 clinical trials

8 programs in 9 clinical trials

9 Phase 2 trials 2 Phase 3 trials

Initiating additional registration directed trials YE24

Driving transformation today

Launch next-generation and combination COVID-19 vaccines

Launch multiple oncology products from 2026 onwards

Innovation engine producing multiple INDs per year

Mid-term goals

Maintain and deepen
COVID-19 vaccine leadership

Approved products across oncology and infectious disease portfolio

Potential new disease areas

Cardiovascular diseases

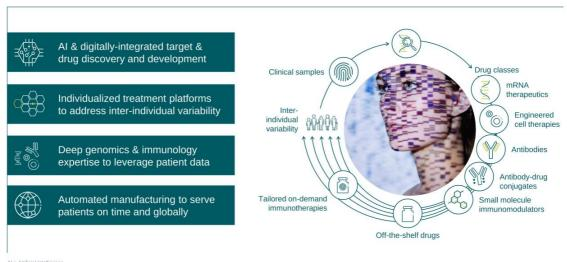
Neurodegenerative diseases

Autoimmune diseases

Once in a generation opportunity to potentially transform medicine

YE = Year end; IND = Investigational new drug.

Charting the Course for Tomorrow's Personalized Precision Medicine



Al = Artificial Intelligence.





Our Diversified Model for the Next Phase of Growth



COVID-191

Drive leadership in COVID-19 vaccine franchise leveraging Pfizer's global infrastructure Immuno-oncology

Build fully integrated global organization to discover, develop, and commercialize a multi-product portfolio Infectious diseases

Advance pipeline of innovative mRNA prophylactic and therapeutic vaccine candidates

Partnered with Pfizer.

mRNA = messenger RN



Long-Term Need for Annually Adapted Vaccines Anticipated

Continuous evolution

Ongoing antigenic evolution of SARS-CoV-2^{1,2}

Long-term health consequences

Accumulating evidence demonstrates that COVID-19 vaccination reduces long-COVID⁴



Risk remains high

For severe COVID-19 in vulnerable populations³

XBB.1.5-adapted vaccine

Effective against multiple variants of concern⁵

1. World Health Organization Tracking SARS-CoV-2 variant www.who.int/en/activities/tracking-SARS-CoV-2-variants accessed 30 October 2023; 2. Global Initiative on Sharing All Influenza Data https://gisaid.org/ accessed 30 October 2023; 3. FDA Briefing Document Vaccines and Related Biological Products Advisory Committee Meeting June 15, 2023; 4 Brannock et al., Nature Comm. 2023; 5. Stankov M. V. et al., medRxiv pre-print, 5 October 2023.

— Global COVID-19 Vaccine Franchise with Lean Commercial Infrastructure



Lean Fixed Cost Base of COVID-19 Vaccine Business

41

Maintained high Limited sales & Reduced R&D expense due to gross margin marketing expense partner cost-sharing ~25-45% Approximate range of 2021, 2022 and 2023 YTD³ annual COVID-19 R&D spend as a % of total R&D spend Average Gross Margin 2021-2023¹ Average Sales & Marketing expenses 2021-2023²

1. Gross margin average calculated using forecast information for Fully Year 2023 based on assumptions. 2. S&M average calculat R&D spend 2021-2023.
YTD = year-10-date R&D = Research & Development




COVID-19 Vaccine Market Potential and Mid-term Growth Drivers





Our Multi-Platform Immuno-Oncology Pipeline Today



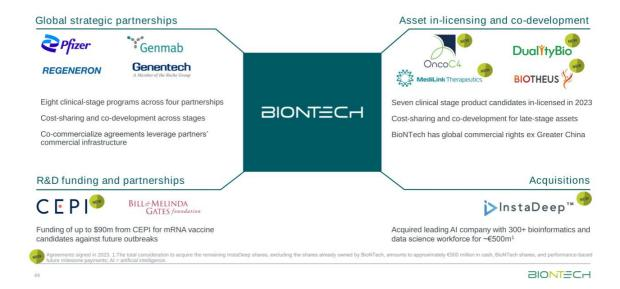
1. Partnered with Genentech, member of Roche Group; 2. Partnered with Regeneron; 3. Partnered with Gennab; 4. Partnered with OncoC4; 5. Partnered with DualityBio; 6. Partnered with MediLink Therapeutics.

"Two phase L/2 clinical finals in patients with solid tumors are ongoing in combination with immune checkpoint inhibitor +/- chemotherapy;

NSCLC = non-small cell lung cancer, mCRPC = metastatic castration resistant prostate cancer, LPC = localized prostate cancer, LPV = human papillomavirus; PDAC = pancreatic ductal adenocarcinoma; CRC = colorectal cancer; CLDN = claudin; IL = interfetwin; 1,1 = first Interfetwi

BIONTECH

Our Strategy Leverages Partner Organizations and Capabilities



Active Portfolio Management Approach

Key principles guiding our R&D investments



Prioritize lead late-stage programs to accelerate path-to-market



Access external innovation to accelerate pipeline maturation in a capital-efficient manner



Rigorous go/no-go decision-making across all development stages

Translation

- Plans for at least six programs in 10+ potentially pivotal trials by end of 2024
- Seven clinical-stage assets in-licensed this year for ~€500m upfront
- Emphasis on demonstration of single agent activity prior to initiation of pivotal trials

Our aim is to generate high return on R&D investment

R&D = Research & Development



Select Oncology Programs to Fuel Our Next Stage of Growth

		Product	BNT122/ Autogene cevumeran ¹	BNT316/ ONC-392 ² (gotistobart)	BNT323/ DB-1303 ³	BNT311/ GEN1046 ⁴	BNT312/ GEN1042 ⁴	BNT211
— Div	verse MoAs	candidate	\(\begin{array}{c}\)		<u> </u>			©
wit	ach program th potential in ultiple	Target	Individual neoantigens	CTLA-4	HER2	PD-L1x4-1BB	CD40x4-1BB	CLDN6
	ndications	Partner	Genentech	OncoC4	DualityBio	Genmab	Genmab	-
an	oprietary progr	Initial indications	1L Melanoma Adj. CRC Adj. PDAC	aPD(L)1-R/R NSCLC	2L+ HR+/HER2- low breast cancer	aPD(L)1-R/R NSCLC	TBD	Adv. CLDN6+ cancers
an	amo	Status	Multiple potentially pivotal trials ongoing	Ph3 ongoing	Ph3 initiated	Ph3 planned	Pivotal trial TBD	Pivotal Ph2 planned for 202



— Our Plan is to Build a Specialized Oncology Sales Force in Major Markets

Build commercial presence in North America, Europe and other key markets¹

Plan to leverage commercial partners for co-commercialization

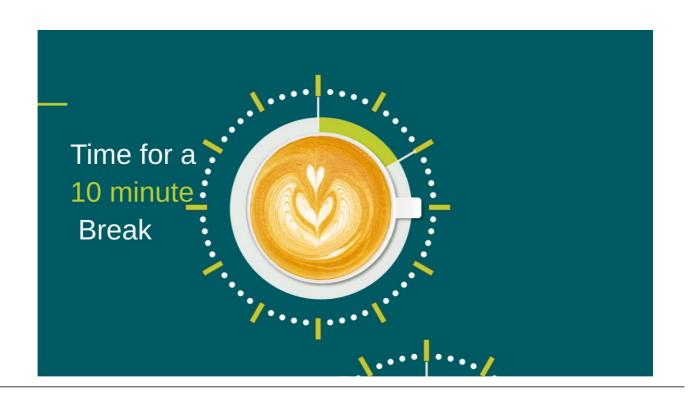
Plan to deploy lean commercial operations with digital enablement

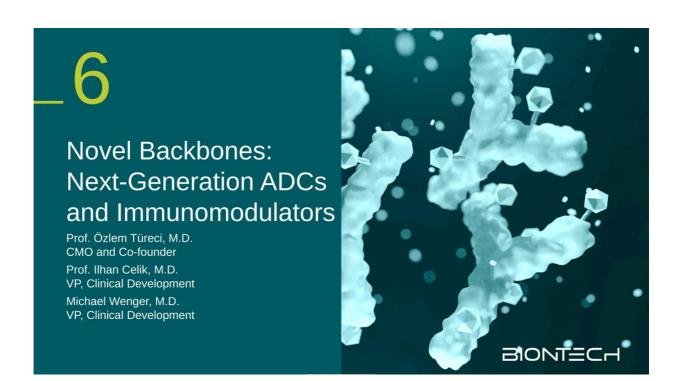
Aim to be commercial-ready by end of 2025



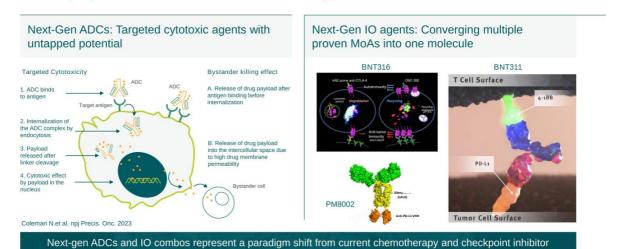
Other markets not shown







Leveraging Next-Generation ADCs and IO agents for Transformative Combinations



treatment regimen, which could contribute to curative approaches

t = mechanism of Action, ADC = antibody/ordig conjugate, to = immunoroncology, trAc = immunoroned adverse event, or tAM = cytoloxic 1-ignipriocyte-associated Protein 4, PD-LL = programmed cell death right of



ADC Portfolio Constructed with Thoughtful Considerations





Advanced asset on path to registration

BNT323/DB-1303² in multiple pivotal studies

Unique indication selection strategy

- Four clinical stage ADCs with broad yet minimal overlapping indication opportunities
- · Innovative trial design to open leapfrog path
- · Fast-follower potential in large indications

Wider therapeutic window may enable novel combinations in earlier lines

- ADC combinations based non-overlapping tumor antigens and different payload MoAs
- ADC + IO to advance towards (neo)adjuvant and frontline settings

The completion of the agreement with MediLink is subject to customary closing conditions, including clearance under the Hart-Scott-Rodino Antitrust Improvements Act.

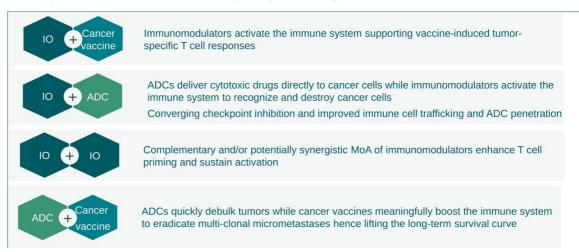
ANC = Antithody-frair compliance (Do : impruno-operation, Wh.d. = mode of action; HEP = buman engine around factor exceptor; TROP2 = trondoblasts cell-surface arolinen, LIC = Liverberial cancer EC = Endom

BIONTECH

51

ΣŢ

Our Pipeline Holds Potential for Synergistic Drug Combinations



IO = immuno-oncology; ADC = antibody-drug conjugates; MoA = Mechanism of Action

BIONTECH

Well-Positioned in Immuno-Oncology with Therapeutic Candidates Across Multiple Tumors



1. Partnered with DualityBio; 2. Partnered with MediLink: The completion of the agreement is subject to customary closing conditions, including clearance under the Hart-Scott-Rodino ("HSR") Antitrust Improvements Act ADC = antithox-function projects: DAB = function-carbitropic ratios ("HSR") A number already and the factor receptor (2)% TDR/D2 = transhabbast rell-surface antition of "HSR"). Antitrust Improvements Act ADC = antithox-function project receptor (2)% TDR/D2 = transhabbast rell-surface antition of "HSR"). Antitrust Improvements Act ADC = antithox-function project receptor (2)% TDR/D2 = transhabbast rell-surface antition of the agreement is subject to customary of the project received (3) and the project received (3) and



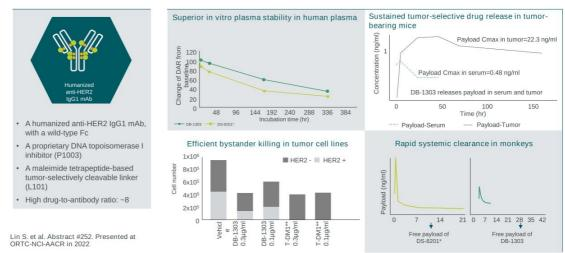
BNT323/DB-1303¹: A Potentially Best-in-Class HER2-Targeting ADC

Features of BNT323/DB1303 $^{\scriptsize 1}$ vs. other HER2-targeting therapies

Properties	BNT323/DB-1303 ¹	Enhertu (Trastuzumab deruxtecan, DS8201) ^{®,2}	Kadcyla (trastuzumab emtasine, TDM1) ^{®,3}
DAR	~8	~8	~3.5
Linker	Cleavable	Cleavable	Non-cleavable
Payload MoA	Topoisomerase I inhibitor (P1003) Bystander effect	Topoisomerase I inhibitor (Dxd) Bystander effect	Tubulin inhibitor (DM1) Non-bystander effect
Highest non-severely toxic dose*	80 mg/kg, Q3W*3	30 mg/kg, Q3W*3	10 mg/kg, Q3W*4

1. Partnered with DualityBio; 2. Partnered with Daiichi Sankyo; 3. Partnered with Generatech, member of Roche group.
HER2 = human enidermal crowth factor receptor 2: DAR = drug-to-anbloy ratio: Date = deputysecan; but = mertansine MoA = mechanisms of action: PDX = patient-derived-xenograft: O3W = Once every 3 weeks.

BNT323/DB-13031: A HER2 ADC With a Potentially Differentiated Profile



.1.Partnered with DualityBio. ADC = Antibody-drug conjugate; HER = human epidermal growth factor receptor; cmax = maximum concentration; DAR = Drug antibody ratio. *DS-8201 is an in-house produced analog of DS-8201. Trastuzumab denutacean; **Trastuzumab-Emtaurisin.

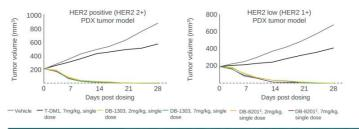


BNT323/DB-1303¹: Preclinical Data Show Antitumor Effect and Favorable Safety Profile in HER2 Positive & HER2 Low Tumor Models and Toxicity Studies

Antitumor effect

Lin S. et al. Abstract #252. Presented at EORTC-NCI-AACR in 2022.

- BNT323/DB-1303 induced dose-dependent tumor growth inhibition and tumor regression
- Potent anti-tumor effect in both HER2 positive and HER2 low tumor models with a wide therapeutic window



Toxicity

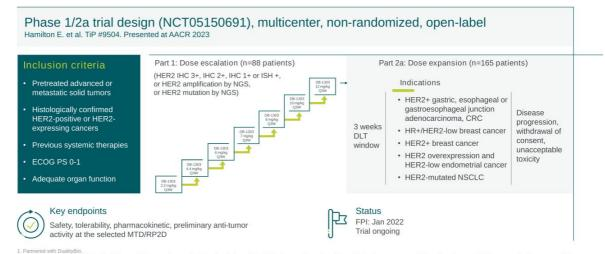
- Toxicity studies² showed improved toxicity profile compared to published profile of DS-8201
- Highest non-severely toxic dose: 80mg/kg
- BNT323/DB-1303 showed lower risk of causing lung inflammation compared to published profile of DS-8201
- Stable linker and fast clearance may contribute to the improved toxicity profile of BNT323/DB-1303

3rd generation ADC with improved safety and efficacy may add survival benefit to cancer patients

 Partnered with DualityBio. 2: in cynomolgus monkey 3. DS-8201 is an in-house produced analog of DS-8201, Trastuzumab deruxtecar HER = human enidermal prowth factor procedure. II D = interstitial lung disease; PDX = national-derived yenograft



First-in-Human Trial with BNT323/DB-1303¹ in Patients with Advanced HER2-Expressing Solid Tumors



IHC = immunohistochemistry, FIH = First in human; Q3W = every three weeks; DLT = dose limiting toxicity, HER2 = human epidermal growth factor 2; HR = homoner ecceptor; CRC = colorectal cancer; NSCLC = non-small cell lung cancer; MTD = maximum tolerated dose; RP20 = recommended phase 2 dose; ECOG = Eastern Googretaive Oncology Group; FPI = First patient in; UP = 0. Last patient out; US = In-situit hydritization; MSS = next-generation sequencing.



BNT323/DB-1303¹ is Well Tolerated with Low Incidences of Key AEs

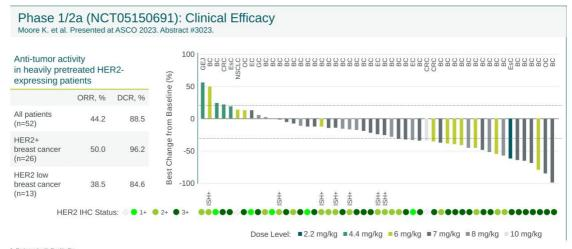
	2.2 mg/kg (n = 1)	4.4 mg/kg (n = 5)	6.0 mg/kg (n = 15)	7.0 mg/kg (n = 29)	8.0 mg/kg (n = 32)	10.0 mg/kg (n = 3)	Total (n = 85)
Any TEAEs	1 (100.0%)	5 (100.0%)	14 (93.3%)	26 (89.7%)	26 (81.2%)	2 (66.7%)	74 (87.1%)
Associated with treatment withdrawal	0	0	0	1 (3.4%)	0	0	1 (1.2%)
Associated with treatment dose reduction	0	0	0	2 (6.9%)	1 (3.1%)	0	3 (3.5%)
Associated with treatment dose interruption	0	0	4 (26.7%)	8 (27.6%)	5 (15.6%)	0	17 (20.0%)
Grade ≥3	0	3 (60.0%)	3 (20.0%)	9 (31.0%)	2 (6.2%)	1 (33.3%)	18 (21.2%)
Serious AEs	0	3 (60.0%)	4 (26.7%)	4 (13.8%)	2 (6.2%)	0	13 (15.3%)
Treatment-related TEAEs	1 (100.0%)	3 (60.0%)	12 (80.0%)	26 (89.7%)	25 (78.1%)	2 (66.7%)	69 (81.2%)
Grade ≥3	0	1 (20.0%)	2 (13.3%)	6 (20.7%)	1 (3.1%)	1 (33.3%)	(12.9%)
Serious AEs	0	0	2 (13.3%)	0	0	0	2 (2.4%)

- No DLT observed in all dose levels
- Most common TRAEs of grade
 ≥3: nausea (2.4%), platelet count decreased (3.5%), anemia (5.9%)
- No grade 5 TEAEs
- Interstitial lung disease occurred in 2 patients (2.4%, grade 1), without any ≥grade 2
- Few patients with neutropenia (10 [11.8%]; grade ≥3 in 1 [1.2%] patients,) and alopecia (3 [3.5%], grade 1)

1. Partnered with DualityBio, DLT= dose-limiting toxicity, TEAEs: treatment-emergent adverse events, TRAEs: treatment-related adverse events; AEs: adverse events

BIONTECH

BNT323/DB-1303¹ Demonstrates Encouraging Antitumor Activity in HER2-Expressing Patients



1. Partnered with Duality Bio.
HER2 = human epidemia growth factor receptor 2; ORR = objective response rate; DCR = disease control rate; HC = immunohistochemistry, ISH = in situ hybridization; GEJ = gastro cesophageal junction cancer; ESC = esophageal cancer; BSC = to endometrial cancer; GC = ovarian cancer; MSCLC = non-small cell lung cancer.



Data Support Initiation of a Pivotal Phase 3 Trial Evaluating BNT323/DB-1303¹ in HER2-Expressing Patients

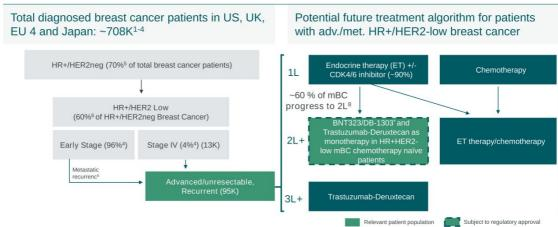
Duration of treatment (days)

1. Partnered with DualityBio.

HERZ = human epidermal growth factor receptor 2; ORR = objective response rate; DCR = disease control rate; PH = first in human; ADC = antibody-drug conjugate; IHC = immune histochemistry; PD = progressive disease



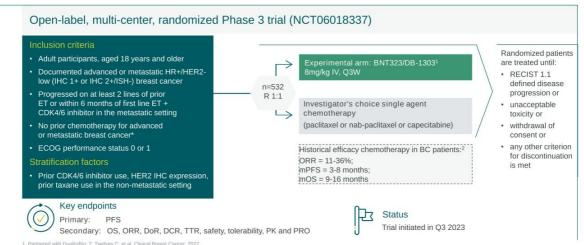
BNT323/DB-1303* Offers Potential to Establish New SoC for Chemotherapy Naïve, HR+/HER2-Low Patients Who Have Limited Therapeutic Options



American Cancer Society (ACS) 2023 Report; 2. Globocan — Cancer Tomorrow; 3. Cancer net ASCO; 4. SEER*Stat Research Tool; 5. published literature; 6. Burstein et al., NEJM 2020; 2557-2570 7. Modi et al., NEJM 2022; Pg 10/12; 8. Market Research, data on file.
 Partnered with Dualify!id.
 SCO = standard of care; HR = hormona repeature LIEPS — hormona repeature.

with DualityBio. ard of Care Hz = human epidermal growth factor receptor 2; BC = breast cancer; CDK4/6 = cycline dependent kinase 4/6; 2L = second line; 3 line = third line ard of care; Hz = hormone receptor; HER2 = human epidermal growth factor receptor 2; BC = breast cancer; CDK4/6 = cycline dependent kinase 4/6; 2L = second line; 3 line = third line ard of care; HZ = human epidermal growth factor receptor 2; BC = breast cancer; CDK4/6 = cycline dependent kinase 4/6; 2L = second line; 3 line = third line ard of care; HZ = human epidermal growth factor receptor 2; BC = breast cancer; CDK4/6 = cycline dependent kinase 4/6; 2L = second line; 3 line = third line are consistent with the consistent process.

Phase 3 Trial Design BNT323/DB-1303¹ in Chemotherapy-Naïve Patients with HR+/HER2-Low Breast Cancer



Unmet Need in Endometrial Cancer

In 2020, new EC cases worldwide ¹:

417,000+

New deaths caused by EC worldwide ¹:

97,000+

The 6th most commonly diagnosed cancer ...

... and the 4th

leading cause of cancer death in women¹ The 5-year survival among patients with EC with distant metastases has been reported to be $18\%^2$

Targeted therapies and chemotherapy have had limited efficacy in advanced or recurrent EC after platinum-based chemotherapy 3

- Lenvatinib plus pembrolizumab: ORR, 31.9%; mPFS, 7.2 months³
- Doxorubicin or paclitaxel: ORR, 14.7%; mPFS, 3.8 months³

HER2 protein overexpression and/or gene amplification is present in approximately 17%-38% of $\rm EC^4$

- In approximately 25%-30% of uterine serous carcinoma (USC)⁵
- In approximately 14%-56% of uterine carcinoma4

In patients with USC in the U.S., black women (90%, 9/10) have significantly higher HER2 overexpression than white women (48%, $8/17)^6$

1. Sung H, et al. CA: a cancer journal for clinicians, 2021; 2. SEEPt-Explorer. An interactive website for SEER cancer statistics [Internet], Surveillance Research Program, National Cancer Institute; 2023 Apr 19. [updated: 2023 Jun 8; cited 2023 Aug 17], Available from: https://seer.cancer.gov/statistics-network/explorer/. Data source(s): SEER Incidence Data, November 2022 Submission (1975-2020); 3. Makker V, et al. N Engl J Med. 2022; 4. Livasy C A, et al. Gynecol Oncol. 2005; 5. Buza N, et al. Arch Pathol Lab Med. 2021; 6. Sarian A D, et al. Am J Obstet Gynecol. 2005.



Efficacy of BNT323/DB-1303¹ Enables Clear Path to Registration in Heavily Pretreated HER2-Expressing Endometrial Cancer Patients

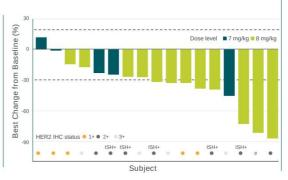
Phase 1/2a FIH study (NCT05150691): Clinical Efficacy Moore K. et al. Presented at ESGO 2023. Abstract # 430

Moore R. et al. 1 resemed at ESSO 2020. Abstract // 400

- Patients received median 2 lines of prior treatment for their metastatic disease
- $~~ \sim \! 60\% \text{ of patients had received prior immunotherapy, } \sim \! 38\% \text{ of patient had received prior anti-HER2 antibody }$
- · Clinical response observed in IHC 1+ patients
- 34% of patients had serous carcinoma, ORR 87.5%

	Dose Escalation		Dose Expansion		
Responsea	7 mg/kg (n=4) ^b	8 mg/kg (n=4) ^b	8 mg/kg (n=9) ^b	Total (n=17) ^b	
Unconfirmed ORR, n (%)	2 (50.0)	4 (100)	4 (44.4)	10 (58.8)	
Confirmed ORR, n (%)	1 (25.0)	3 (75.0)	0	4 (23.5)	
Pending confirmation ORR, n (%)	1 (25.0)	1 (25.0)	4 (44.4)	6 (35.3)	
Unconfirmed DCR, n (%)	4 (100)	4 (100)	8 (88.9)	16 (94.1)	





. Partnered with DualityBi

IERZ = human epidermial growth factor receptor 2: ORR = objective response rate; DCR = disease control rate; FIH = first in human; ADC = antibody-drug conjugate; IHC = immune histo chemistry test; ISH = In situ hybridization; PD = trogressive disease; PR = partial response; SD = stable disease.



Well-Positioned in Immuno-Oncology with Therapeutic Candidates Across Multiple Tumors



1. Partnered with DualityBio; 2. Partnered with MediLink: The completion of the agreement is subject to customary closing conditions, including clearance under the Hart-Scott-Rodino ("HSR") Antitrust Improvements Act ADC = antithox-function projects: DAB = function-carbitropic ratios ("HSR") A number already and the factor receptor (2)% TDR/D2 = transhabbast rell-surface antition of "HSR"). Antitrust Improvements Act ADC = antithox-function project receptor (2)% TDR/D2 = transhabbast rell-surface antition of "HSR"). Antitrust Improvements Act ADC = antithox-function project receptor (2)% TDR/D2 = transhabbast rell-surface antition of the agreement is subject to customary of the project received (3) and the project received (3) and



BNT325/DB-1305¹ Positioned As a Key Backbone ADC for a Variety of Solid Tumors

TROP-2 as an ADC target

TROP2 is highly expressed in a wide range of indications





Prostate cancer⁴



NSCLC³



Colorectal cancer⁵

Key attributes of BNT325/DB-13051



 Interchain Cysteine Residue

Linker-Payload

- Optimized drug-to-antibody ratio: ~4
- · Linker highly stable in the circulation
- · High potency of payload with a short systemic half-life
- · Bystander antitumor effect

1. Partnered with DualityBio; 2. Oncotarget, 2015; 6;22496-22512 3. Pathology International, 20201-8; 4. Am J Clin Exp Urol, 2021 Feb 15;9(1):73-87. 5. Cancers (Basel), 2022 Sep; 14(17):4137 TEPD-2 = troubchblast cell surface antipers. 2 ADC arithmy drug conjuncts; TSRC = triple penalties breast cancer (NSC) C = non-small cell lung accore [InG = immunolobiblin of mah = monoconjal arithmy and the conjunction of the conjunction o

BIONTECH

BNT325/DB-13051 and its three

Humanized anti-TROP2 IgG1 mAb, with active Fc

• Proprietary DNA topoisomerase I

components:

inhibitor (P1021)

• Cleavable linker

BNT325/DB1305¹ - A Potential Best-in-Class TROP2-Targeting ADC

Preclinical comparison BNT325/DB-1305 $^{\rm 1}$ vs other TROP2-targeting ADCs Zhang Y. et al. Presented at EORTC-NCI-AACR.2022

Properties	BNT325/DB-1305 ^{1,2}	Trodelvy (Sacituzumab- Govitecan)®,3	Dato-DXd ⁴	SKB264 ^{5,6}
DAR	4	~8	~4	7.4
Linker	Cleavable maleimide tetrapeptide linker	Hydrolysable (CL2A)	Cleavable tetrapeptide- based linker	Sulfonyl pyrimidine- CL2A-carbonate (TL033)
Payload	DNA Topoisomerase inhibitor (P1021)	DNA Topoisomerase I inhibitor (SN-38)	DNA Topoisomerase I inhibitor (DXd)	Belotecan-derivative topoisomerase I inhibitor (KL610023)
Payload MoA	DNA Topoisomerase inhibitor / Bystander effect	DNA Topoisomerase I inhibitor / Bystander effect	DNA Topoisomerase I inhibitor / Bystander effect	DNA Topoisomerase I inhibitor / Bystander effect
HNSTD in Monkey	80 mg/kg Q3W	50 mg/kg	30 mg/kg	50 mg/kg

L maintereu with Duamybox, Z. Zhang h, et al. Presented at EURL C-RO-PACH. 2022. H, Sharkin Sarkyr, S. Sheng h et al. Print, Chool. 2022, G. Metta.

TROP, 2 trophoblast cell surface antigen; 2 ADC – antibody drug conjugate; DARE-Drug-to-antibody html. Sharking high stranger to reservely toxic dose; MoA-Mechanisms of action; PDX=Patient-derived-xenograft; Q3W=Once every 3 weeks.

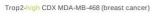



BNT325/DB-13051: Preclinical Data Show Anti-Tumor Effect in TROP2 Positive & Low Tumor Models and a Favorable Toxicity Profile


Antitumor effect

Zhang Y. et al. Presented at EORTC-NCI-AACR.2022

- BNT325/DB-1305 induces dose-dependent tumor growth inhibition and tumor
- Potent anti-tumor effect in TROP2 high and low tumor models with a wide therapeutic window





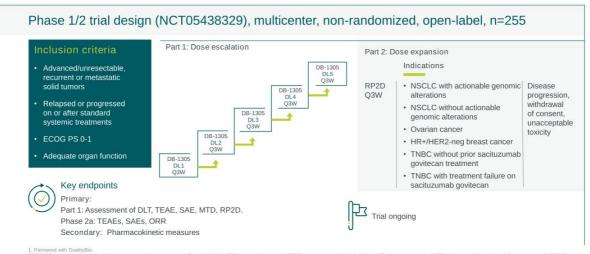


Toxicity data

- The HNSTD of BNT325/DB-1305 for cynomolgus monkeys is 80 mg/kg in 6week repeated-dose toxicity study
- · Low free payload in circulation may contribute to improved tolerance of BNT325/DB-1305

Partnered with DualityBio.
 TROP-2 = trophoblast cell surface antigen-2; CDX = cell-derived xenograft. HNSTD = highest non-severely toxic dose; SEM = standard error of the mea

First-in-human trial with BNT325/DB-1305¹ in Patients with Advanced/Metastatic Solid Tumors



69

ECOG PS = eastern cooperative oncology group performance status; DL = dose level: Q3W = every three weeks; PPZD = recommended phase 2 dose; HR = hormone recptor, HER2 = human epidermal growth factor receptor 2; NSCLC = non-small cell lung, cancer, TNBC = mile negative breast, cancer; DLT = dose-imiting toxocity. TEAE = treatment emergent adverse events; SAE = serious adverse events; MTD = maximum toderated dose; ORT = observer response rate.

BNT325/DB-1305¹ Shows a Manageable Safety Profile

Phase 1/2a FIH study (NCT05150691): Safety Marathe O. et al. Presented at ESMO 2023. Poster #689P.

Overall safety

	2 mg/kg (n=1) n (%)	4 mg/kg (n=20) n (%)	5 mg/kg (n=17) n (%)	6 mg/kg (n=6) n (%)	Total (n=44) n (%)
Any TRAEs	0	19 (95.0)	15 (88.2)	6 (100)	41 (93.2)
Grade ≥3	1 (100)	13 (65)	6 (35.3)	5 (83.3)	25 (56.8)
Serious TRAEs	0	3 (15.0)	4 (23.5)	3 (50.0)	10 (22.7)
Lead to dose reduction	0	1 (5.0)	2 (11.8)	3 (50.0)	6 (13.6)
Lead to dose interruption	0	6 (30.0)	5 (29.4)	4 (66.7)	15 (34.1)
Lead to dose discontinuation	0	1 (5.0)	0	0	1 (2.3)

One patient died by suicide on day 18 after first dose and one patient experienced double pneumonia related AE on day 49.

- DB-1305 was tolerable and all TRAEs were manageable in dose levels 2 mg/kg and 4 mg/kg
- Three patients dosed at 6 mg/kg experienced doselimiting toxicities (i.e., stomatitis, febrile neutropenia, and white blood cell decrease)
- The maximum tolerated dose was established as 5 mg/kg
- 1 ILD occurred
- · No TRAEs led to death

Partnered with DualityBio
 T = does limiting to visiting

DLT = dose limiting toxicities; MTD = maximum tolerated dose; TRAE = treatment related adverse event; AE = adverse event; FIH = first in human. ILD = interstitial lung disease

BIONTECH

BNT325/DB-1305¹ Demonstrates Promising Antitumor Activity in NSCLC and Other Solid Tumors

Phase 1/2 FIH study (NCT05438329): Clinical Efficacy Marathe O. et al. Presented at ESMO 2023. Poster #689P. Anti-tumor activity in heavily pretreated patients with 3 median prior lines of treatment Unconfirmed ORR, % DCR, % All patients (n=23) 30.4 87.0 NSCLC (n=13) 46.2 92.3 NSCLC (n=13) 46.2 92.3 Apartmend with Dualingfile. FIH = first in human. Offs = objective response rate. DCR = disease control rate. NSCLC = non-small cell lunc cancer. CRC = colorectail cancer. TNBC = triplet-negative breast cancer. GE = pastroesochapsel

BIONTECH

ADC Key Takeaways

Targeted milestones

BNT323/DB13031

· Multiple pivotal studies planned

BNT324/DB-1311¹ | BNT325/DB-1305¹ | BNT326/YL202²

- Ongoing studies will inform potential activity in multiple expansion cohorts and drive future development decisions
- Investigate monotherapy or combination regimens

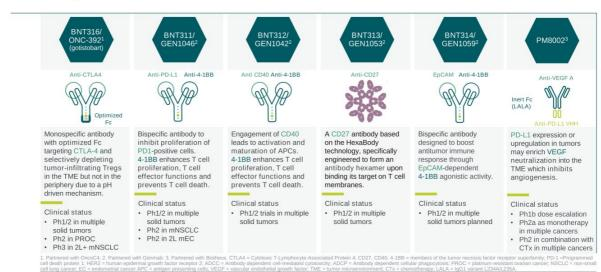
Strategy

- Leverage ADCs as a tool for de-bulking tumor mass to unlock potential in hard-to-treat cancer types
- · Explore various indication-selection strategies
- Leverage ADCs' wide therapeutic window to enable novel combinations in earlier lines of treatment

1. Partnered with DualityBio 2. MediLink. ADC= Antibody-drug conjugate

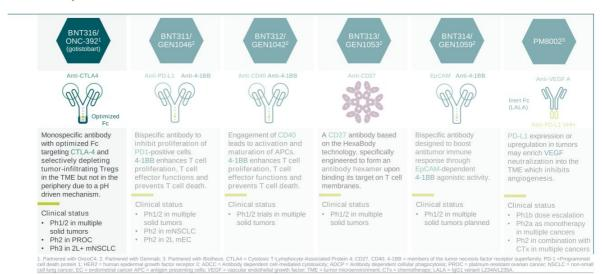


Well-Positioned in Immuno-Oncology with Therapeutic Candidates Across Multiple Tumors



74

Well-Positioned in Immuno-Oncology with Therapeutic Candidates Across Multiple Tumors



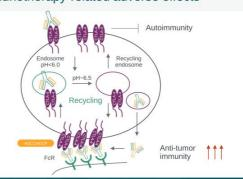
75

Differentiated Mechanism with Potential to Become Best-in-Class Anti-CTLA-4 Antibody

Avoiding lysosomal degradation of CTLA-4 for safer and more effective immunotherapy may lead to uncoupling cancer therapeutic effect from immunotherapy-related adverse effects

BNT316/ONC-392 (gotistobart)¹ designed to:

- Allow regular recycling and enrichment of antibody and CTLA-4 molecule
- · Enhance anti-tumor immunity
- · Reduce immune-related adverse events



MoA designed to allow higher dosing & longer duration of treatment with BNT316/ONC-392 (gotistobart)

Liu Y. et al. Abstract # 231, SITC 2021. Du et al. Uncoupling therapeutic from immunotherapy-related adverse effects for safer and effective anti-CTLA-4 antibodies in CTLA4 humanized mice. Cell Res. 2018 Apr; 28(4): 416–432. Du et al. A reappraisal of CTLA-4 checkpoint blockade in cancer immunotherapy. Cell Res. 2018 Apr; 28(4): 433–447.

.Partnered with OncoC4. FcR = fragment crystallizable region, CTLA-4 = cytotoxic T-lymphocyte-associated protein 4, ADCC = antibody-dependent cell-mediated cytotoxicity, ADCP = antibody-dependent cell-mediated cytotoxicity, ADCP = antibody-dependent cell-mediated cytotoxicity.



PRESERVE-001: Phase 1/2 Trial Design and Safety Data

Part A and B: Dose finding Part C: Dose expansion (Li T. et al. Poster #949, Presented at SITC 2021) (Hu-Lieskovan et al. Poster #594. Presented at SITC 2022) Indications: Monotherapy Indications: Combination with RP2D Part A: MTD or RP2D for Pancreatic cancer IO naïve NSCLC IO R/R NSCLC HNSCC Part A: MID or RP20 for Monotheraphy Part B: MTD or RP20 for combination with pembrolizumab advanced or metastatic solid tumors with measurable or non-measurable disease pembrolizumab IO naïve NSCLC IO R/R NSCLC HNSCC • IO naïve melanoma Triple negative breast cancer • IO R/R melanoma Progression despite standard of care therapy, or no standard therapies exist · Other multiple solid tumors

Findings

>450 patients treated with BNT316/ONC-392 (gotistobart)¹

ullet BNT316/ONC-392 (gotistobart) 1 as mono-therapy and in combination with pembrolizumab well tolerated

- TRAE manageable, no DLTs, MTD not reached
- Monotherapy RP2D: 10 mg/kg, combination RP2D: 6 mg/kg

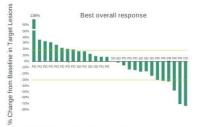
Preliminary data demonstrated lower irAE rate than observed for comparable IO or IO-IO combinations

1.Partnered with OncoC4.
QSW = every three weeks, MTD = maximum tolerated dose; RP2D = recommended phase 2 dose; DLT = dose-limiting toxicity; TRAE = treatment related adverse event; HNSCC = head and neck squamous cell carcinoma; NSCLC = non-small cell lung cancer, rAE = immune-related adverse event, ID = immuno-oncotogic, RVR = relapsed/refractory.



Clinical Efficacy of BNT316/ONC-392 (gotistobart) 1 as Single Agent and in Combination in Patients with Multiple Solid Tumors


BNT316/ONC-392 (gotistobart) monotherapy (10mg/kg) in platinum-resistant ovarian cancer patients Hays J et al. Poster #564. Presented at SITC 2022



14/28 pts. with clinical activity

- CR/PR/SD/PD = 1/5/8/14
- ORR=21%, DCR=50%

BNT316/ONC-392 (gotistobart) (3 or 6mg/kg) in combination with pembrolizumab



8/10 pts. with clinical activity

- At 3 mg/kg (6 pts.): 2 PR, 3 SD
- At 6 mg/kg (4 pts.): 1 PR, 2 SD

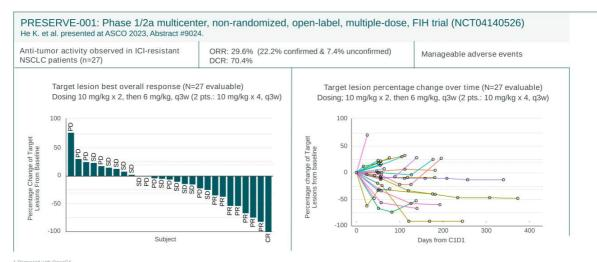
BNT316/ONC-392 (gotistobart) (6mg/kg) in combination with pembrolizumab in R/R Melanoma Best overall response

6 pts. with clinical activity

• 5 PR, 1 SD



Data Support Initiation of Pivotal Phase 3 Trial Evaluating BNT316/ONC-392 (gotistobart)¹ in CPI-resistant NSCLC



1. Partnered with OncoC4.

CPI = Checkpoint inhibitor; NSCLC = non-small cell lung cancer; FIH = first in human; IO = immuno-oncology; QRR = objective response rate; DCR = disease control rate; pts = patients; q3w = 3-week schedule; C1D1 = Cycle 1 Day 1.

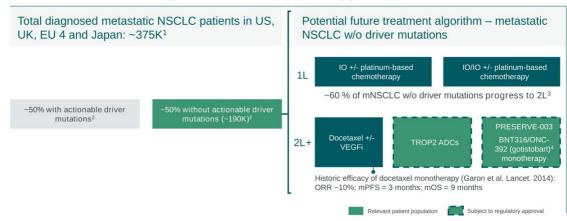


Case Report Demonstrates Clinical Response to BNT316/ONC-392 (gotistobart)¹

PRESERVE-001: Case report He K. et al. presented at SITC 2023, Abstract #599. 64-year-old male Diagnosis Squamous cell carcinoma of lung in Aug 2021, 100 pack years smoking history (quit 15 years ago) Tumor PD-L1 <1%. TMB 4. No actionable mutations. Microsatellite status is stable Prior therapy Initially treated at outside hospital with chemo-RT (weekly paclitaxel and carboplatin), completed in Nov 2021. PET/CT on 12/10/21 showed disease progression with metastases. Started with carboplatin, paclitaxel, ipilimumab and nivolumab; continued progression after 2 cycles of treatment Sites of metastases Spleen and liver February 2022, baseline July 2022 October 2022 September 2023 Gotistobart, Mar. 7, 2022, active in treatment cycle 25 as of Sep. 2023

1. Partnered with OncoC4.
PD-L1 = programmed cell death protein L1; TMB = tumor mutation burden; chemo-RT = chemo-radio therapy;; PET/CT = positron emission tography / computer tomograph

Limited 2L Treatment Options Post Immunotherapy in NSCLC



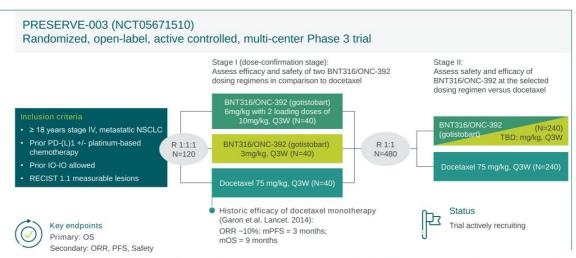
BNT316/ONC-392 (gotistobart) could provide an additional treatment option for 2L NSCLC patients

Exhance Conserved. Treatment interactions, 2.1 min Ave ear Earnet. 2021.3. immix research, data on the 4. Particles and Origon.

NECLC = non-small cell lung cancer, (i) = immix no cology, VEGFI = vascular endothelial growth factor inhibitor; TROP-2 = trophoblast cell surface antigen-2; CTLA4 = cytotoxic T-lymphocyte-associated protein 4. ORR = objective response rate; mOS = median overall survival.



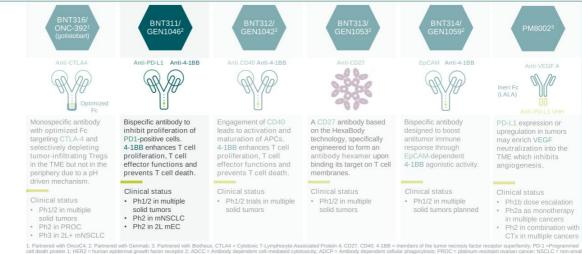
— Phase 3 Trial Evaluating BNT316/ONC-392 (gotistobart)¹ in CPI-resistant NSCLC



1. Partnered with OncoC4; CPI = Checkpoint inhibitor; NSCLC = Non-small cell lung cancer; PD-1 = Programmed cell death protein 1, IO = immuno-oncology; RESCIST = Response Evaluation Criteria In Solid Tumors; Q3W = once every three weeks; (median) overall survival; ORR = objective response rate; (m)PFS = (median) progression free survival; ECOG = Eastern Cooperative Oncology Group; FPD = first patient dosed.



Well-Positioned in Immuno-Oncology with Therapeutic Candidates Across **Multiple Tumors**

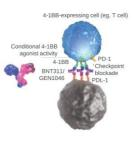


 Partnered with OncoC4; 2. Partne cell death protein 1; HER2 = human cell lung cancer; EC = endometrial cancer. d with Genmab; 3. Partnered with Biotheus. CTLA4 = Cytotoxic T-Lymphocyte-Associated Protein 4; CD27, CD40, 4-1BB = members of the tumor necrosis factor recepto cidermal growth factor receptor 2; ADCC = Amibody dependent cell-inediated cytotoxicity, ADCP = Amibody dependent cellular phapocytosis; PROC = platinum-resistant cert APC = antieup representing cells; VEGE = vascular endothelal growth factor; TME = unor microenvironment; CTx = chemoment; CLAx = light gravant L23AALI256.

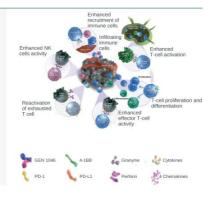
BIONTECH

BNT311/GEN1046 – Combining Checkpoint Blockade and Conditional T Cell Co-Stimulation

Inert Fc, dual targeted 4-1BB co-stimulation that is conditional on PD-L1 binding



Novel mechanism that enhances T- and natural killer cell functions



BNT311/GEN1046 binding affinity: K_D PD-L1: 0.16 nmol/L, 4-1BB: 0.15 nmol/L

Muik A, et al. Cancer Discov 2022; 12:1248-1345.

Conditional bispecific molecule for two validated targets

PD-L1: receptor-ligand expressed on tumor cells that inhibits
proliferation of PD1-positive cells, and has a role in immune evasion.

4-1BB: costimulatory tumor necrosis factor expressed on T and NK-cells.

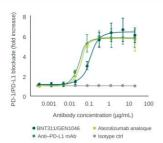
Activating the 4-1BB pathway enhances T cell proliferation, T cell effector functions and prevents T cell death.

1. Partnered with Genmab; Fc = fragment crystallizable region; PD -L1 = programmed cell death ligand 1; PD-1 = programmed cell death protein 1; NK cell = natural killer cell;

BIONTECH

BNT311/GEN1046¹ – Preclinical Data

4-1BB agonist activity of BNT311/GEN1046 was strictly conditional on PD-L1 binding

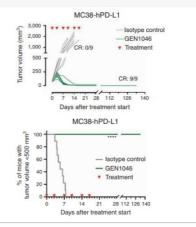


BNT311/GEN1046 blocks the PD-1/PD-L1 axis in the absence of 4-1BB binding, showing that its PD-L1–specific Fab arm also functions as a classic immune CPI

Muik A, et al. Cancer Discov 2022; 12:1248-1345.

1. Partnered with Genmab. CPI = Checkpoint Inhibitor; PD-L1 = programmed cell death ligand 1; ctrl = control

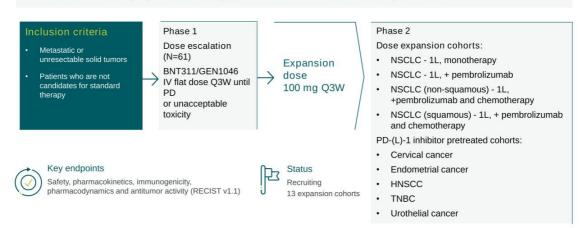
BNT311/GEN1046 exhibits antitumor activity in vivo



BIONTECH

First-in-Human Trial with BNT311/GEN1046¹ in Patients with Metastatic or Unresectable Solid Tumors

Phase 1/2a trial design (NCT03917381), multicenter, non-randomized, open-label



L. Partnered with Genmab

Q2W = once every three weeks; PD = progressive disease; NSCLC = non-small-cell lung cancer; HNSCC = head and neck squamous-cell cancer; TNBC = triple-negative breast cancer; RECIST = Response Evaluation Criteria In Solid Tumors.



Initial Results of BNT311/GEN1046¹ Monotherapy in Dose Escalation Show a Manageable Safety Profile and Clinical Activity

Phase 1/2a FIH trial (NCT03917381): Safety & efficacy, dose escalation monotherapy Garralda E. et al. presented at SITC 2020, Poster #412.

Dose escalation cohort TEAE's occurring in ≥10% of patients	All grades, n (%)	Grade ≥3, n (%)
Any TRAE	43 (70.5)	17 (27.9)
TRAEs in ≥10% patients, by preferred term		
ALT increased	14 (23.0)	5 (8.2)
AST increased	13 (21.3)	2 (3.3)
Hypothyroidism	11 (18.0)	1 (1.6)
Fatique	8 (13.1)	1 (1.6)

- · Most AEs were mild to moderate:
 - TRAEs occurred in 43 (70.5%) patients
 - Grade 3–4 TRAEs were experienced by 17 (27.9%) patients
- · MTD was not reached
- 6 patients had DLTs; all 6 patients recovered without sequelae

Data cut-off: August 31, 2020.

In the dose escalation phase, BNT311/GEN1046 $^{\rm 1}$ demonstrated a manageable safety profile and preliminary clinical activity in a heavily pretreated population with advanced solid tumors:

- Disease control achieved in 65.6% (40/61) of patients at a median of 3 months follow-up
- 4 early partial responses in TNBC (1), ovarian cancer (1), and CPI pre-treated NSCLC (2) patients

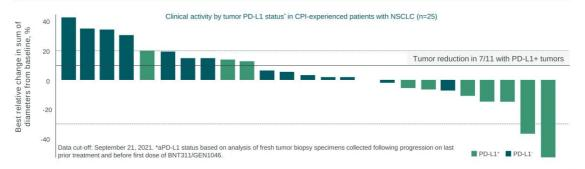
Partnered with Genma

DLT = Goss-limiting (poxicity, MTD = maximum tolerated dose; TEAE= treatment-emergent adverse event; TRAE = treatment-related adverse event, TNBC = triple negative breast cancer; NSCLC = non-small cell lung cancer; CPI = checkpoin inhibitor; AST = apparate transminase; ALT = slainer transminase; aCT = slainer transminase; ALT = slainer transmi

BIONTECH

BNT311/GEN1046¹ Monotherapy Demonstrates Efficacy in Patients with Advanced Solid Tumors Who had Failed PD-(L)1 Treatment including in NSCLC

Phase 1/2a FIH trial (NCT03917381): Clinical efficacy, 100 mg Q3W monotherapy Ponce Aix S. et al. presented at SITC 2021, Poster #516.



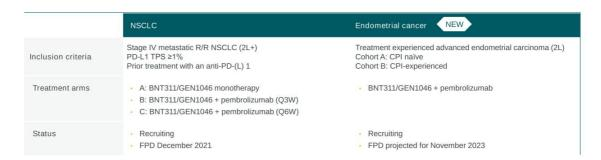
- BNT311/GEN1046 elicits early responses across expansion cohorts of patients who failed prior CPI therapy
- Patient selection based on tumoral PD-L1 status and anti-PD-1 combination therapy are being explored and may improve clinical
 efficacy with GEN1046

1. Collaboration with Genmab; PD-L1 = programmed cell death ligand 1; NSCLC = non-small cell lung cancer; CPI = checkpoint inhibitor

BIONTECH

RR

Ongoing Phase 2 Trials Investigating BNT311/GEN1046¹ as Single Agent and in Combination with Pembrolizumab in NSCLC and Endometrial Cancer



Next steps

Engage with health authorities on the design of a pivotal trial in post-IO non-small cell lung cancer

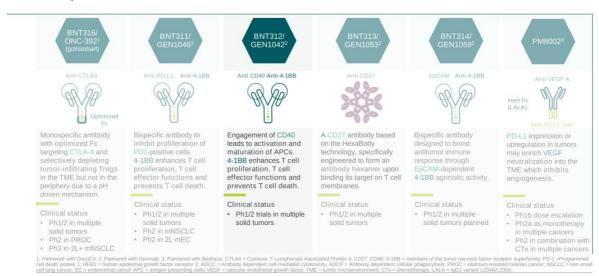
Plan to present data at a medical conference in 2024

1. Partnered with Genmab; 50:50 profit/loss collaboration.

NSCLC = non-small cell lung cancer; PD-L1 = programmed cell death ligand 1; FPD = first patient dosed; CPI =check point inhibitor; TPS = tumor proportion score; R/R = relapse/refractor.



Well-Positioned in Immuno-Oncology with Therapeutic Candidates Across Multiple Tumors

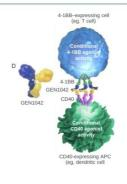




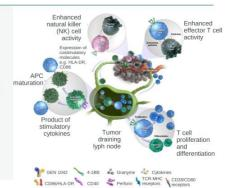
BNT312/GEN1042¹ – Bispecific Antibody Designed to Strengthen T Cell and APC Synapse

Inert Fc, double conditional, dual CD40×4-1BB agonist

BNT312/GEN1042 binding affinity: K_D CD40 1.0 nmol/L, 4-1BB: 0.17 nmol/L



Conditional CD40stimulation of APC and conditional 4-1BB mediated stimulation of T cells



"Double-conditional" "dual-agonist" molecule for two preclinically validated targets:

CD40: stimulatory receptor primarily expressed on APCs. Engagement of CD40 leads to activation and maturation of APCs

4-1BB: costimulatory tumor necrosis factor expressed on T and NK-cells. Activating the 4-1BB pathway enhances T cell proliferation, T cell effector functions and prevents T cell death

Inert Fc to avoid unwanted immune cells crosslinking

1. Partnered with Genmab.

APC = antigen-presenting cell; Fc = fragment crystallizable region; CD = cluster of differentiation; HLA = human leucocyte antigen; TCR = T-cell receptor; MHC = major histocompatibility comp

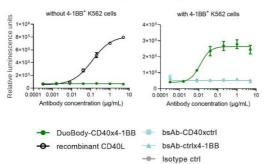
BNT312/GEN1042¹ – Double-Conditional Dual-Agonist Molecule

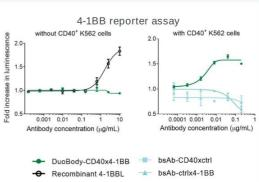
In the absence of CD40+ cells, BNT312 does not exhibit any 4-1BB activation

bit any 4-1BB activation BNT312 does not exhibit any CD40 activation

In the absence of 4-1BB+ cells,



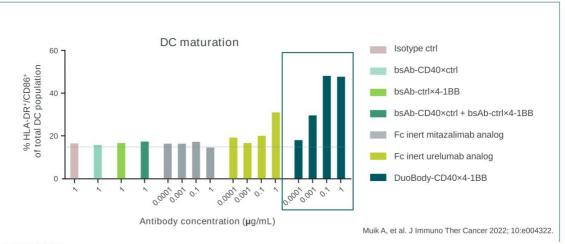




Muik A, et al. J Immuno Ther Cancer 2022; 10:e004322.

. Partnered with Genmab APC = antigen-presenting cell; CD = cluster of differentiation; bsAb = bispecific antibody

BNT312/GEN1042¹ Shows Higher Ability to Promote DC Maturation vs either Monoclonal Antibody or their Combination



I. Partnered with Genmab Measured by flow cytometry. Data from one donor are shown. Dotted line shows percentage of HLA-DR+CD86+ DCs in DC-T-cell cultures in the absence of treatment



Data from Dose Escalation of BNT312/GEN1042¹ in Patients with Metastatic or Unresectable Solid Tumors

Phase 1/2a trial design (NCT04083599), multicenter, non-randomized, open-label: Dose escalationa Johnson M, et al. J Immunother Cancer. 2021;9(suppl2):A525. Abstract 493. Flat-dose IV BNT312/GEN1042 administered in 21-d cycles until Age ≥18y Expansion dose Histologically or cytologically confirmed, metastatic or unresectable, non-CNS solid tumor disease progression/unacceptable 60 mg (n=9) toxicity 30 mg (n=9) Not candidate for standard therapy Measurable disease according to RECIST v1.1^b 1 mg (n=2) Aqeduate renal, hepatic, and hematologic function 0.3 mg (n=1) Data cutoff: August 27, 2021 Key endpoints Secondary: Safety (tolerability), Antitumor activity by RECIST v1.1; PK, Immunogenicity Exploratory: Pharmacodynamics (safety biomarkers), Biomakers for response, Antitumor activity by iRECIST

ting of single-patient cohorts followed by larger cohorts informed by the modified continuous reassess services system; RECIST = Response Evaluation Criteria In Solid Tumors; ECOG PS = Eastern Coope

toler

BIONTECH

nent method and escalation with overdose control design; ative Oncology Group performance status; MTD = maximum

BNT312/GEN1042¹ Shows Manageable Safety Profile and Encouraging Clinical Activity in a Heavily Pretreated Heterogenous Patient Population

Antitumor activity as a single agent: Dose escalation (n=50)

6 9 12 15 18 21 24 27 30 33 36 39 42 45 48 51 54 57 60 63 66 69 72 75 Study week

Disease control rate 50%

-100 N=50

2 patients with confirmed PR (melanoma, neuroendocrine lung cancer)

Safety as a single agent: Dose escalation (n=50)

- 1 DLT (grade 4 transaminase elevation at 200 mg) that resolved with corticosteroids
- MTD not reached
- No drug-related grade ≥3 thrombocytopenia or CRS
- · No treatment-related deaths

Johnson M, et al. J Immunother Cancer, 2021;9(suppl2):A525. Abstract 493.

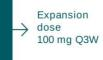
100mg Q3W was identified as the expansion dose



Dose Expansion of BNT312/GEN10421 in Patients with Metastatic or **Unresectable Solid Tumors**

Phase 1/2 trial designs (NCT04083599, NCT05491317), open-label, multi-center, open-label Melero et al. Presented at ESMO-IO 2022. Poster#692.

- Selected metastatic or unresectable solid tumors
- Measurable disease (per RECIST v1.1)
- ECOG PS 0-1
- Adequate renal, hepatic, and bone marrow function
- No prior therapy for metastatic diseases and no prior anti-PD(L)1 or other checkpoint inhibitor therapy



Expansion cohorts - combination

BNT312/GEN1046 + pembrolizumab:

1L Melanoma 1L NSCLC PD-L1+ TPS 1–49% 1L NSCLC PD-L1+ TPS ≥50% 1L HNSCC PD-L1+ CPS ≥1

BNT312/GEN1046 + pembrolizumab+ chemotherapy: 1L HNSCC PD-L1+ CPS ≥1 1L NSCLC squamous 1L NSCLC non-squamous 1L Pancreatic ductal adenocarcinoma



Key endpoints

Primary: DLT, ORR per RECIST v1.1 Secondary: DOR, DCR, PFS, AEs, PK/PD

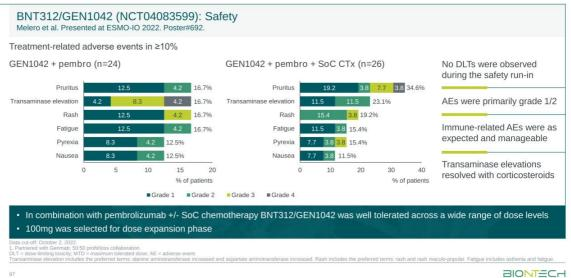


Status

Two trials recruiting for expansion cohorts



Safety Run-in Results of BNT312/GEN10421 in Combination with Pembrolizumab and SoC Chemotherapy Show Favorable Safety Profile





Safety Run-in Results of BNT312/GEN1042 $^{\rm 1}$ in Combination with Pembrolizumab and SoC Chemotherapy Show Preliminary Activity in Patients with HNSCC

BNT312/GEN1042 (NCT04083599): Efficacy Melero et al. Presented at ESMO-IO 2022. Poster#692.

- Deep responses in 4/4 evaluable patients with advanced/metastatic HNSCC
- Responses were seen in tumors with both low and high PD-L1 expression; all 4 patients were HPV negative

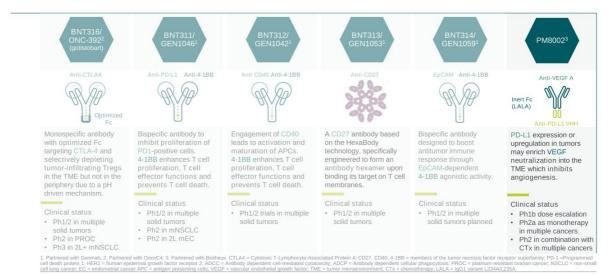


Data readout of expansion cohorts of Phase1/2 trial planned for 2024


1. Partnered with Genmab.
HNSCC = Head and neck squamous cell carcinomas; PD-L1 = programmed cell death ligand 1; PR = partial response; CR = complete response; HPV = hur



Well-Positioned in Immuno-Oncology with Therapeutic Candidates Across **Multiple Tumors**



■ PM8002¹ – A Next-Gen IO Agent that Combines Two Clinically Validated MoA



- Compelling profile with over 500 patients treated to date
- Monotherapy activity and synergy in combination therapy observed in early clinical studies
- Encouraging safety profile vs PDL1 + VEGF inhibition or PD1 alone

"T cell deactivation

T cell deactivation

T cell deactivation

T cell deactivation

PMB002

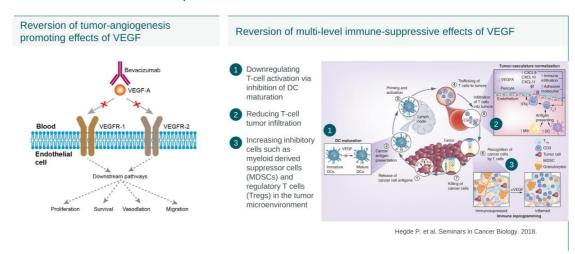
Anti-VEGF Fab

Ant

1. Partnered with Biotheus. MoA = Mode of Action TME = Tumor Microenvironment 2. The MoA graph generated by Biorender.co



— Anti-VEGF Treatment Impacts Tumor Vasculature and Tumor Microenvironment

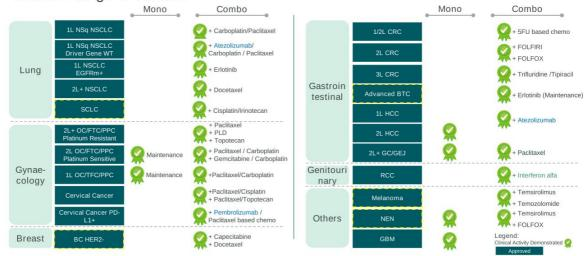


Sourced from https://www.creativebiolabs.net/bevacizumab-overview.htm VEGF(R) = vascular endothelial growth factor (receptor); DC = dendritic cell; Treg = regulatory T cells; CXCL = chemokine (C-X-C motif) ligand; IFN = interferon; CD3 = cluster of differentiation 3; MSDC = myeloid derived suppressor cells.

TOT



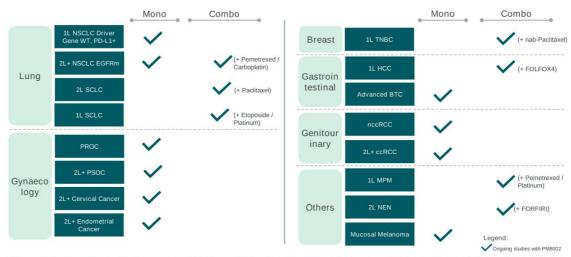
Anti-VEGF is a Validated Mechanism Approved in or Shown Clinical Activity in a Wide Range of Tumors



RCC=Renal Cell Carcinoma; OC=Ovarian Cancer; TFC=Fallopian Tube Cancer; PPC=Primary Peritoneal Cancer; NSCLC=Non-small Cell Lung Cancer; BTC=Biliary Tract Cancer; SCLC=Small Cell Lung Cancer; BCS=Breast Cancer; HCC=Hepatocellula Carcinoma; MPM=Malignant Pleural Mesothelioma; NEN=Neuroendocrine Neoplasm, GBM=Glioblastoma, CRC=Colorectal Cancer; GC/GEJ=Gastric /Gastro-Esophageal Junction Cancer; PLD: Pegylated liposomal doxorubicin,



PM8002 Mono and Combo Have Been Investigated in 10+ Indications in More Than 500 Patients



nceRCC-Nun-Clar Cell Renal Cell Carcinoma, RPCC - Renal Cell Carcinoma, PROCO-Platinum-assistant Ovarian Cancer, SDCC-Platinum-assistant Ovarian Cancer, SDCC-Platinum



— PM8002¹ Monotherapy in Patients with Advanced Solid Tumors

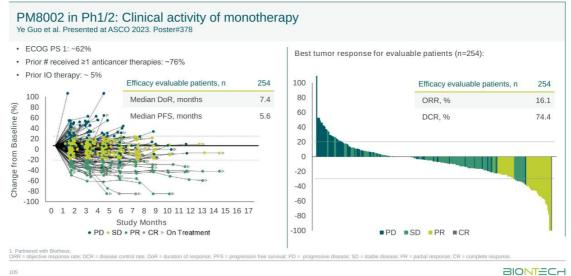
Phase 1/2 trial design, open-label, monotherapy Part 1: Dose Escalation Part 2: Dose expansion Advanced or metastatic tumors Indications Disease progression, withdrawal of consent, unacceptable Mucosal melanoma • Age 18-75 years Dose levels from 1 mg/kg Q2W to 45 mg/kg Q3W were evaluated in Ovarian cancer • ECOG PS 0-1 RP2D 20 mg/kg Q2W and 30 mg/kg Q3W Endometrial cancer Adequate organ function Cervical cancer 310 patients toxicity · Renal cell cancer Exclude evidence of significant bleeding and coagulation disorder or other significant bleeding risk Non-small cell lung cancer · Hepatocellular carcinoma Small cell lung cancer Others Key endpoints: Primary endpoints: adverse events according to CTCAE5.0 and ORR per RECIST1.1 Secondary endpoint: testing for anti-drug antibodies (ADA)

1. Partnered with Biotheus. Trial registration: ChiCTR2000040552.

QxW = every x weeks; RP2D = recommended phase 2 dose; ECOG PS = ORR = objective response rate; ECOG PS = eastern cooperative oncology group performance status.

BIONTECH

PM8002¹ Monotherapy Shows Encouraging Antitumor Activity and Safety Profile in Patients with Advanced Solid Tumors in a Phase 1/2 Trial



$\rm PM8002^1$ Monotherapy is Well Tolerated in Patients with Advanced Solid Tumors in a Phase 1/2 Trial

PM8002 in Ph1/2: Safety for monotherapy Ye Guo et al. Presented at ASCO 2023. Poster#378

		TRAE ≥10% of patients	All grades, n (%)	Grade 3, n (%)
All TRAEs, n (%)	239 (77.1%)	Aspartate aminotransferase increased	42 (13.5)	2 (0.6)
TRAE ≥3, n (%)	64 (20.6)	Alanine aminotransferase increased	39 (12.6)	1 (0.3)
SAE, n (%)	35 (11.3)	Hypercholesteremia	38 (12.3)	0
TRAE leading to dose	17 (5.5)	Hypoalbuminemia	35 (11.3)	0
discontinuation, n (%)		Hypertriglyceridemia	31 (10)	2 (0.6)
• 1 grade 4 event: anemia		Proteinuria	82 (26.5)	4 (1.3)
No grade 5 events		Hypertension	60 (19.4)	20 (6.5)
		Hypothyroidism	34 (11)	0
		Anemia	32 (10.3)	0

Ph1b/2 dose expansion monotherapy and Ph2 chemotherapy combination trials ongoing for multiple indications in China IND accepted for further studies in the US

Partnered with Biotheus.
 TRAE = treatment related adverse event, SAE = serious adverse event.

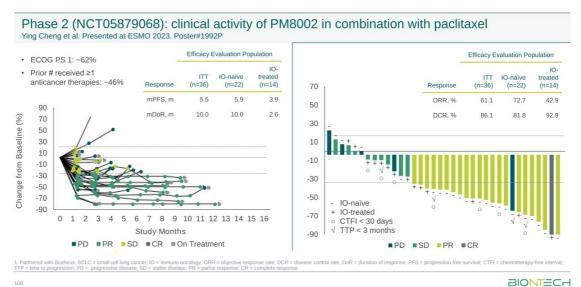
— PM8002¹ in Combination with Paclitaxel as Second Line Treatment for SCLC

Phase 2 trial, open-label, single-arm combination (NCT05879068) Patients with advanced SCLC who progressed after platinum-based Disease progression, withdrawal PM8002 PM8002 30mg/kg + paclitaxel IV Q3W for 5 cycles 30mg/kg as maintenance treatment chemotherapy with or withou checkpoint inhibitors of consent. unacceptable toxicity Age ≥ 18 years Adequate organ function Key endpoints Status Primary: ORR per RECIST1.1 • 48 patients enrolled², recruiting ongoing · TRAEs incidence and severity Secondary endpoint: DCR, DoR, PFS and OS

1. Partnered with Biotheus; 2: As of September 08, 2023. Small Cell Lung Cancer = Small Cell Lung Cancer ECOG PS= eastern cooperative oncology group performance status. ORR = Overall response rate; DCR = Disease control rate; TRAE = treatment-related adverse events; DOR = Durability of Response PFS = Progression Free Survival OS = Overall Survival (pxv = every X week(s).



PM8002¹ Combined with Paclitaxel Shows Encouraging Antitumor Activity as Second Line Therapy in Patients with SCLC





PM8002 Combined with Paclitaxel Shows Acceptable Toxicity as Second Line Therapy in Patients with SCLC

Phase 2, open-label, single-arm, trial (NCT05879068) Ying Cheng et al. Presented at ESMO 2023. Poster#1992P

N=48	n (%)	TRAE ≥10% of patients	All grades, n (%)	Grade 3, n (%)	Grade 4, n (%)	Grade 5, n (%)
All TRAEs	45 (93.8)	Neutropenia	23 (47.9)	15 (31.3)	7 (14.6)	0
TRAE ≥3	30 (62.5)	Leukopenia	23 (47.9)	10 (20.8)	2 (4.2)	0
SAE	16 (33.3)	Decreased platelet count	12 (25.0)	1 (2.1)	0	0
TRAE leading to dose discontinuation	1 (2.1)	Anemia	11 (22.9)	0	0	0
		Proteinuria	9 (18.8)	2 (4.2)	0	0
		Pneumonitis	6 (12.5)	0	0	1 (2.1)

Next steps

Phase 2 trial ongoing with near-term plans to enter Phase 3 trials

.. Partnered with Biotheus.

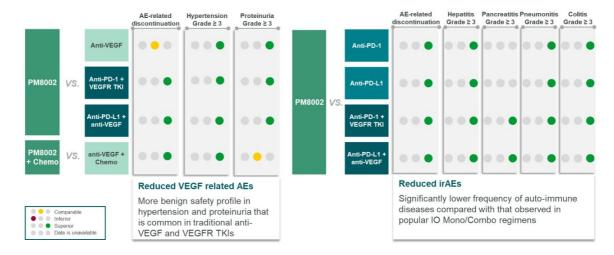
RAE = treatment related adverse event, SAE = serious adverse ever

Significant Tumor Shrinkage in Patients Treated by PM8002 as Monotherapy and in Combination with Chemotherapy

1L TNBC: PM8002 + nab-paclitaxel 2L SCLC: PM8002 + paclitaxel IO-naïve Base line Week 18 Lesion diameter: 44.5mm Lesion diameter: 8.5mm Base line Lesion diameter: 28.4 mm Week 32 Lesion diameter: 0 mm IO-treated EGFR-TKI treated NSCLC: PM8002 monotherapy Base line Lesion diameter: 16.8mm Week 19 Lesion diameter: 6.2mm

Data on file.1L/1L = First Line, Second Line

PM8002 Safety Profile Appears Favorable with Regard to AEs and irAEs Related to its Two Targets



Literature research, Antid-Poidi indringinisspen; (Deblizam fill), aboth-Piolidinadiu-desi-940-blizinizabutkis adetzolikalomabb padith/EDE-1sidoridezum abb). (MEGE-1sidoridezio-bundicibum abb). (MEGE-1sidoridez



Immunomodulators: Key Takeaways

Targeted Milestones

BNT316/ONC-392 (gotistobart)1

- · Additional data readouts planned in 2024
- Potential registrational trials planned in 2024 and beyond

BNT311/GEN10406²

- Engage with health authorities on the design of a pivotal trial in post-IO non-small cell lung cancer
- Plan to present data at a medical conference in 2024

BNT312/GEN104212

 Provide a clinical data and pivotal development plan update next year

Strategy

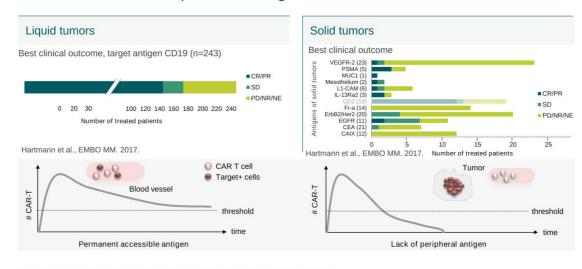
- Leverage our next-generation immunomodulators to unlock potential in novel patient populations
- Potential to act as an improved backbone for novel combinations

1. Partnered with OncoC4, 2. Partnered with Genmab



Solid Tumor Cell Therapy

Solid Cancers Pose a Special Challenge for CAR-T cells



CR = complete response; NE = not evaluable; NR = no response; PD = progressive disease; PR = partial response; SD = stable disease



— Frequencies of CLDN6 expression in high medical need cancers

Testis Ovary

Endometrium

Lung

NAMES OF THE PERSONS ASSESSED.	
CLDN6+	CLDN6high
93 %	90-93 %
56 %	25-30 %
23 %	10-15 %
11 %	2-5 %
9 %	2-5 %
	56 % 23 % 11 %

* Majority of subtypes

** Primarily adeno and large cell cancer

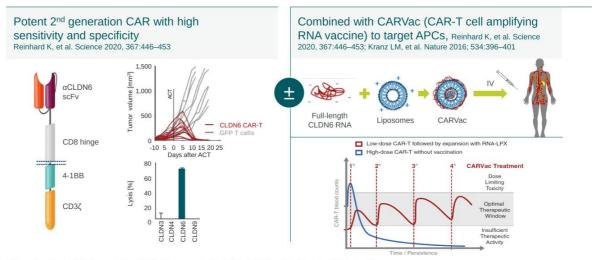
α-fetoprotein+ subtype

CLDN6^{high} 50% of tumor cells expressing ≥2+ CLDN6 protein (IHC)

Reinhard, Rengstl et al. Science 2020



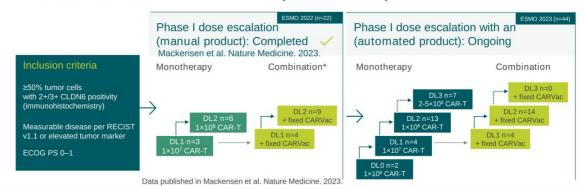
BNT211: A CLDN6 CAR-T-Cell Therapy + CLDN6-Encoding CARVac that Enhances Expansion and Persistence of the Infused CAR-T Cells



ACT = adoptive cell transfer; APC = antigen-presenting cell; CAR = chimeric antigen receptor; CARVac = CAR-T cell-amplifying RNA vaccine; CLDN6 = claudin i



BNT211-01: Phase 1/2a, FIH, Open-Label, Multicenter, Dose Escalation Trial in R/R Advanced CLDN6+ Solid Tumors (NCT04503278)



Key endpoints

Primary: Safety and tolerability, DLTs

Secondary: Immunogenicity, ORR, DCR, DoR, PFS

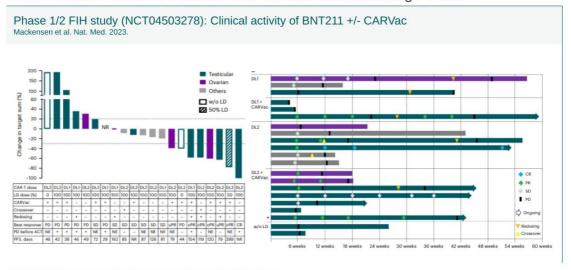
Dosing:

- Escalating doses of CLDN6 CAR-T cells ± CLDN6 CARVac
- Lymphodepletion prior to CAR-T cell infusion on Day 1 (DLTs assessed for 28 days)
- CLDN6 CARVac fixed dose repeatedly after CAR T transfer
 Assessments: Efficacy assessments Q6W (RECIST v1.1) & tumor marker monitoring

Data cut-off: 10 Sep 2023. * Crossover to combination not indicated. CAR = chimeric antigen receptor; CARVac = CAR T-cell amplifying RNA vaccine; CLDN6 = claudin-6; DCR = disease control rate; DL = dose level; DLT = dose-limiting toxicity; DoR = duration of response; ECOG PS = Eastern Cooperative Oncology Group performance status; DRR = objective response rate; PFS = progression-free survival; RECIST = response evaluation criteria in solid tumors; RIR =

BIONTECH

— Clinical Benefit Seen in Patients with Manual Manufacturing Process



LD= lymphodepletion; CR = complete response; PR = partial response; SD = stable disease; PD = progressive disease



Case Report Demonstrates Clinical Response to BNT211

Case report

Prior Therapy

119

Mackensen et al. Nature Medicine. 2023.

Mixed germ cell tumor; 80% tumor cells with ≥2 + CLDN6 membrane staining positivity.

Heavily pretreated (5 lines of chemotherapy in total) including cisplatinum-based chemotherapy, HDCT/ASCT

- Heavily pretreated (5 lines of chemotherapy in total) including cisplatinum-based chemotherapy, HDCT/ASCT gemcitabine/oxaliplatin/paclitaxel, multiple surgeries and radiotherapy
 5 years later after the 3"d line CTx with HDCT carboplatine/etoposide late disease relapse (teratoma and yolk-sac tumor)
 Another relapse of a yolk-sac tumor component prior to trial entry, for the first time with multiple lung metastases
 Rapidly progressing disease at accrual: 37% target sum increase between screening and ACT

Sites of Metastases Lung











BNT211-01: CAR T Cell-Dose-Dependent Adverse Event Profile, Dose Evaluation Ongoing to Determine RP2D

Phase 1/2 FIH study (NCT04503278): Baseline characteristics and safety (automated process)

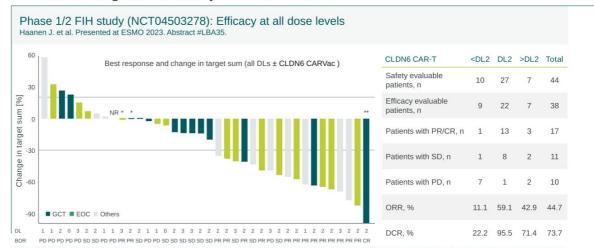
Cohort	DL0 (n=2)	DL1 (n=4)	DL1 + CARVac (n=4)	DL2 (n=13)1	DL2 + CARVac (n=14) ²	DL3 (n=7)	Total (n=44)
Patient baseline characteristics							
Age, years	55.5 (50-61)	54.5 (36-62)	51.0 (42-65)	45.0 (30-69)	48.0 (26-60)	50.5 (29-63)	48.0 (26-69)
Gender, male/female	1/1	3/1	2/2	7/6	8/6	4/3	25/19
Indication, n							
Epithelial ovarian cancer (EOC) Germ cell tumor (GCT) Other indications ³	1 1 0	1 0 3	2 1 1	6 5 2	5 6 3	2 3 2	17 16 11
CLDN6 2+/3+ cells, %	82.5 (80-85)	97.5 (80-100)	97.5 (50-100)	95.0 (80-100)	100 (70-100)	80.0 (50-100)	95 (50-100)
Prior treatment lines	3.0 (2-4)	4.0 (3-7)	4.0 (2-9)	4.0 (2-7)	4.0 (2-9)	3.5 (2-6)	4.0 (2-9)
Treatment and safety outcome							
Duration of follow-up, days	321.5 (242- 401)	44.5 (22-87)	90.5 (13-189)	71.5 (30-317)	120.5 (9-199)	90 (44-121)	94.5 (9-401
CARVac injections ⁴ , n	NA	NA	3 (1-5)	NA	4 (1-7)	NA	4 (1-7)
Patients with TEAEs ≥G3 related to IMPs ⁵ , n	1	1	1	12	9	6	30
Patients with TESAEs related to IMPs ⁶ , n	1	0	0	4	4	5	14
Patients with DLTs ⁷ , n	0	0	0	1	2	1	4
Patients with CRS ⁸ , n	1	0	2	6	9	5	23
Patients with ICANS ⁹ , n	0	0	0	1	1	0	2
Deaths ¹⁰ , n sta cus-off: 10 Sep 2023. 1 Cohort includes 3 patients dosed with 5×107 CAR-T.	1 2 Cohort includes 1 patient	3 hat did not reach full dose (2×10)	2 7) and 1 patient treated that received I	2 ull dose after 50% reduced lympho	4 Septetion: 3 Other indications: 4 patients	0 s with lung cancer (different subtype	12 s), 3 with desmoplastic rou

(2700). Most hequent TEA's were laboratory feelings (4.5.4) including decreased blood cell counts, deviated fiver function less as set as levels officially and sections. Tea's include from the count of the count o

BIONTECH

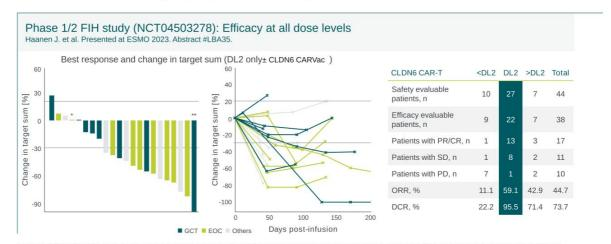
BNT211-01: Signals of Activity at All Dose Levels

121



Jata cut-of: 10 Sep 2023. Waterfall jot showing best percent change from baseline in sum of target lesion dismeters for palenties teated with CLDN6 CAR-T (N = 38). One patient died prior to first assessment (RNE = not reached) and BOR was selfended as PD. **Polenties had non-inectangular denoted of Lumons. Response data was perding for 6 patients as in the palents had non-inectangular denoted of Lumons. Response data was perding for 6 patients as in the palents had non-inectangular denoted of Lumons. Response data was perding for 6 patients as in the palents had non-inectangular denoted by the palents had non-inectangular denoted

BNT211-01: Encouraging Signals of Activity at Dose Level 2



Data Cui-chi! 10 Sep 20.5. waterial pot showing best percent change from localine in sum of table resort nameters and spote pot showing percent change in singlet sum norm baseline over time for patients maked with CLDNG CART-12 for patients at the data cui-chi Clored lines show standard response even building control to the control table to table to the control table to table to the control table to table



BNT211-01: CARVac Improves CAR-T Persistence at Dose Level 2

Phase 1/2 FIH study (NCT04503278): Pharmacokinetic data Haanen J. et al. Presented at ESMO 2023. Abstract #LBA35. 1 x 10⁸ (DL2) CAR – T + CARVac 1 x 10⁸ (DL2) CAR – T only ~D50 Conc. (copies/µg) CLDN6 CAR -T Conc. (copies/µg) 10 1 x 10⁸ 1 x 10⁸ CAR-T only CAR-T CARVac 000 Conc. (copies/µg) 10⁴ 10² 10² 10² LLOQ LLOQ _____ 100 50 75 → GCT → EOC → Others Time (Day) 1 x 10⁸ 1 x 10⁸ CAR-T only CAR-T CARVac

Data cut-off: 1 Sep 2023. BloNTech data on file derived from peripheral blood applying semi-quantitative PCR directed against CAR transgene. Displayed as copies of transgene per jig of DNA input of isolated PBMC. Pending data up to day 95.2 patients see an in monotherapy and combination cohort. Pcnding data up to day 95.3 patients for monotherapy, and 4 patients for combination cohort. CAR = chimeric antigen receptor; CARVac = CAR T-cell amplifying RNA vaccine; DL = dose level; EOC = epithelial ovarian cancer; GCT = germ cell tumor; LLOQ = lower limit of quantification; PBMC = peripheral blood monoruclear cells.



BNT211 Key Takeaway Messages



Safety: Manageable AE profile. Dose-dependent AE profile further evaluation of safety via backfilling into dose level several cohorts



Efficacy: Encouraging signs of activity with 13 responses in 22 evaluable patients at DL2 (ORR 59%, DCR 95%)



Pharmacokinetics: CARVac improved CAR-T persistence with sustained, ongoing detection up to 100 days in several patients at DL2



Outlook: Determination of RP2D for CLDN6 CAR-T cells ongoing

CAR = chimeric antigen receptors; CARVac = CAR T-cell amplifying RNA vaccine; CLDN6 = claudin-6; DCR = disease control rate; DL = dose level; GCT = germ cell tumor; ORR = objective response rate; RPD2 = recommended Phase II dose.



CAR T-Cells Outlook

Unmet medical need in R/R germ cell tumors (GCT)

- No curative treatment options for R/R GCT post salvage cisplatin-based chemotherapy regimens¹
- · Lack of new developments in the past decades
- Checkpoint inhibitors failed in these patients²

CAR-T cell strategy

Achievements:

· Presented PoC data for BNT211 in CLDN6+ indications

Near-term strategy:

- · Aim to establish CLDN6 as proven target in solid tumors
- Aim to establish first CAR T-cell therapy in first solid tumor indication (R/R GCT)

Mid- to long-term strategy:

· Explore expansion into other solid tumor indications

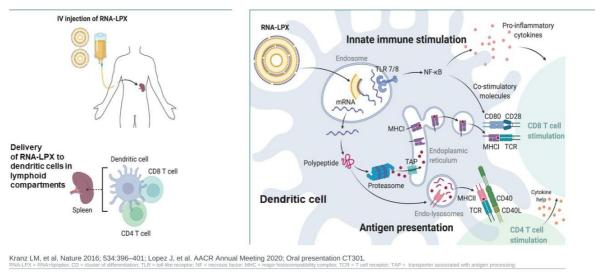
A pivotal trial in R/R GCT is planned to be initiated in 2024 EMA PRIME designation in testicular cancer Published data showing anti-tumor efficacy among multiple CLDN6+ tumor types^{3,4}

1. Feldman, et al. Cancer 2012; 2. Adra, et al. Ann Oncol 2018; 3. Mackensen, et al. Nature Medicine. 2023; 4. Haanen, et al. Presented at ESMO 2023 (LBA35), PoC = Proof of Concept



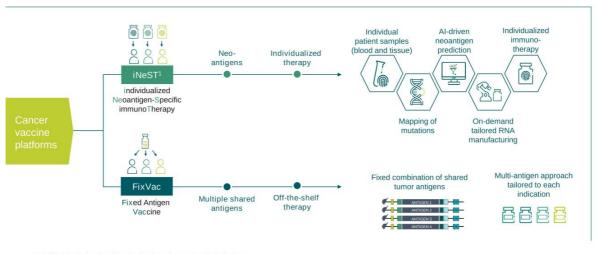


Uridine-based mRNA-LPX Vaccines for Systemic Delivery and Induction of Potent Polyspecific Immune Responses against Cancer





mRNA Cancer Vaccines May Enable Highly Specific and Potent Activation of the Immune System Against Shared Tumor Antigens or Individual Neoantigens



iNeST is being developed in collaboration with Genentech, a member of the Roche Grou RNA = messenger RNA; AI = artificial intelligence.



— Growing Portfolio of Cancer Vaccine Candidates Across Multiple Solid Tumors

Six ongoing Phase 2 trials with cancer vaccine candidates in multiple disease settings

	iNe	ST ¹		FixVac			
Adjuvant		1L	1L R/R		Neo-adj, mCR	1L	1L, 2L+
CRC	PDAC	Melanoma	Multiple Solid Tumors	Melanoma	Prostate Cancer	HPV16+ HNSCC	NSCLC
Autogene cevumeran/ BNT122 Monotherapy	Autogene cevumeran/ BNT122 + 1x Atezolizumab	Autogene cevumeran/ BNT122 + Pembrolizumab	Autogene cevumeran/ BNT122 + Atezolizumab	BNT111 +/- Cemiplimab	BNT112 Monotherapy & + Cemiplimab + ADT	Pembrolizumab +/- BNT113	BNT116 Monotherapy & Cemiplimab or CTx
Ph 2 study is ongoing	Data presented from investigator-initiated Ph 1 study at ASCO 2022 and published (Rojas et al. Nature.2023) Ph 2 started in Q4 2023	Ph 2 enrollment completed Analysis of PFS as primary endpoint will be triggered event-based and defines when we will report results	Ph 1 data presented	Ph 2 study is ongoing Published data from Ph1 (Sahin et al. Nature.2020)	Ph 1/2 is ongoing	Ph 2 study is ongoing	Ph 1 basket study is ongoing Ph 2 in 1L NSCLC started in Q3 2023 ²

^{1.} Partnered with Generitech, member of Roche Group; 2. Sponsored by Regeneron. inNeST = individualized NeoAntigen Specific Immunotherapy:1L = first line; R/R = relapsed/refractory; CRC = colorectal cancer; PDAC = pancreatic ductal adenocarcinoma; HPV = human papillomavirus; HNSCC = head and neck squamous carcinoma; NSCLC = non-small cell lung cancer; ADT = androgen deprivation therapy; CTx = Chemotherapy.

BIONTECH

Our Strategy for Potential Leadership in mRNA Cancer Vaccines



Aim to establish commercial manufacturing capacity Aim to establish BioNTech commercial manufacturing facility Aim to increase clinical manufacturing capability



Continue to decrease manufacturing time Moving to fully automatic platform to further reduce cycle time



Continue to improve neoantigen selection

Further improving Al / ML capabilities, improving analytics of clinical samples through high-throughput sequencing and genomics technology development



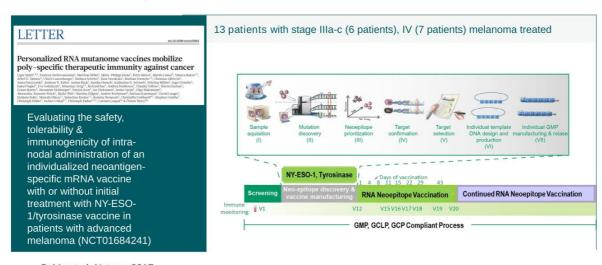
Continue to advance pipeline

Aim to initiate additional late-stage clinical trials in the adjuvant setting

Al = artificial intelligence; ML = machine learning

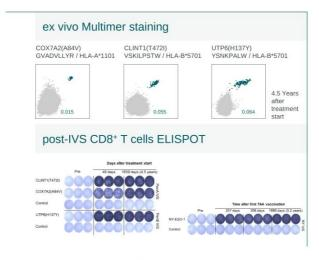


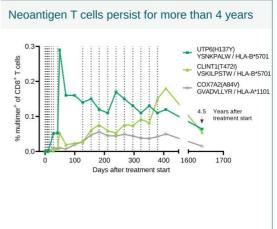
First-in-Human Phase 1 Study with an Intranodal Version of Our individualized mRNA Neoantigen Vaccine



Sahin et al. Nature. 2017.

Long Term Persistence of Vaccine Induced T cell Responses Induced by Intra-Nodal Vaccination with a Naked Individualized mRNA-base Neoantigen Vaccine

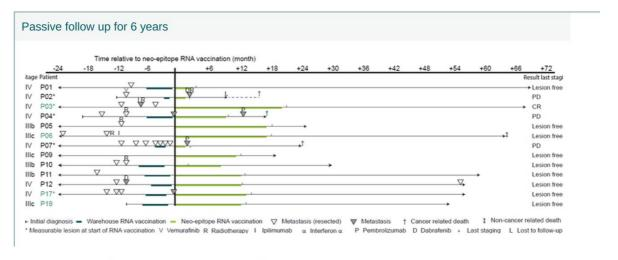




Türeci, presented at CICON2023.



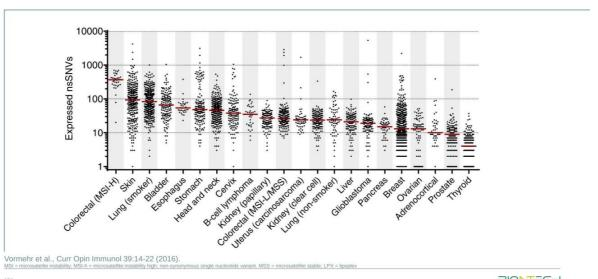
6-Year Passive Follow Up of Patients After Intranodal Vaccination with a Naked Individualized mRNA-based Neoantigen Vaccine



Sahin et al. Nature. 2017, Türeci, presented at CICON23



Exploiting Somatic Cancer Mutations for mRNA-LPX based Neoantigen Vaccines



— High Unmet Medical Need in Early-Stage Cancer Indications

Pancreatic Ductal Adenocarcinoma

69-75% relapse rate within 5 years after adjuvant therapy

- To become the 2nd leading cause of cancer-related death in the US by 2030
- * 5-yr survival rates after resection alone is $\sim 10\%^{1,2}$
- CPI resistant due to low mutation burden and consecutively few mutation-derived neoantigens

Phase 1 trial completed in adj. PDAC Randomized Phase 2 trial started

Triple Negative Breast Cancer

35-45% relapse rate within 4 years after adjuvant therapy

- Neoadjuvant treatment regimens combining chemo + pembro increase the number of patients reaching pCR
- Poor prognosis for patients not reaching pCR after neo-adjuvant treatment

Phase 1 trial completed in post (neo) adjuvant TNBC

Colorectal Cancer

20-35% relapse rate within 4 years after adjuvant therapy

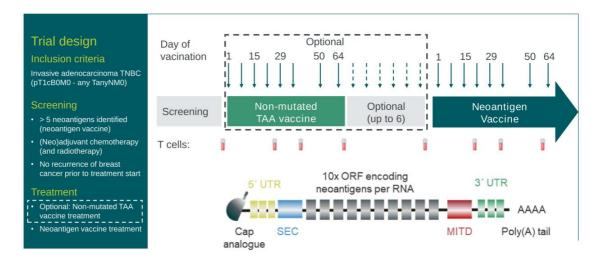
- 5-year survival rates of locoregional disease is ~70%
- ctDNA is a marker for minimal residual disease and thus can identify patients at high risk of disease recurrence
- In ctDNA-positive, Stage 2 (high risk) and Stage 3 CRC post adjuvant chemotherapy, duration of disease-free

Randomized Phase 2 trial initiated and recruiting

CPI = Checkpoint inhibitor; pCR = pathological complete response; CRC = colorectal cancer, TNBC = triple negative breast cancer; PDAC = pancreatic ductal adenocarcinoma.

1. Oettle, H. et al. JAMA 2013; 2. Neoptolemos, J. P. et al. NEJM 2004.

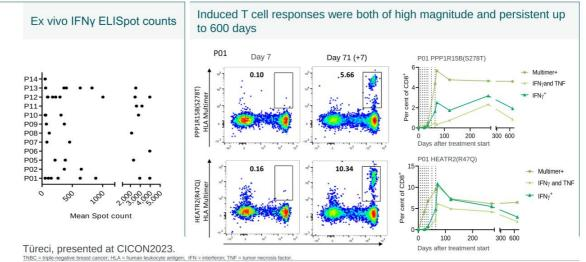
Exploratory Phase 1 Trial of BNT122 in TNBC Patients Post (Neo-)Adjuvant Treatment



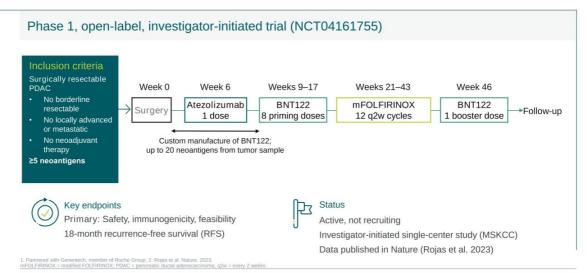
TNBC = triple-negative breast cancer; TAA = tumor-associated antigen; UTR = untranslated region; ORF = open reading frame; MITD = MHC I-targeting domain



Induction of Persistent Neoantigen-Specific Immune Responses in Patients with TNBC Treated with BNT122 in the Post (Neo-)Adjuvant Setting

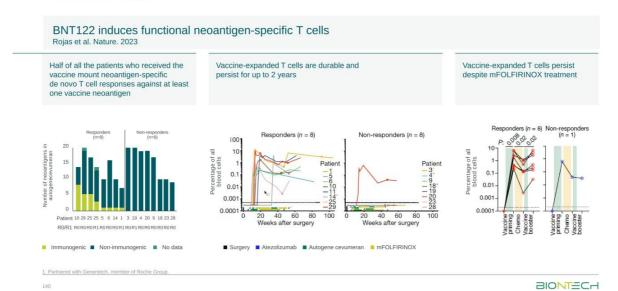


BNT122/Autogene Cevumeran¹ in Adjuvant Pancreatic Ductal Adenocarcinoma

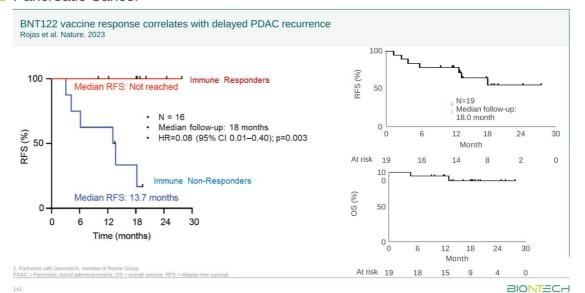


139

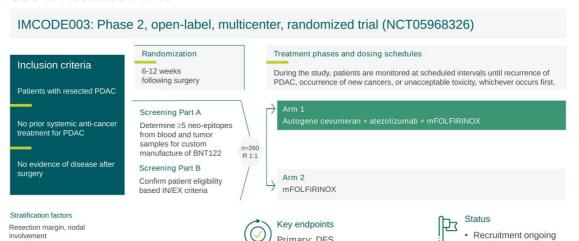
Autogene Cevumeran/BNT122¹ Induces Immune Responses in Adjuvant Pancreatic Cancer



Autogene Cevumeran/BNT122¹ Demonstrates Clinical Activity in Adjuvant Pancreatic Cancer



BNT122/Autogene Cevumeran¹ Investigated in a Phase 2 Randomized Trial vs SoC in Resected PDAC



Primary: DFS

Secondary: DFS rates, OS, OS rates and safety

BIONTECH


· Recruitment ongoing

• FPD October 2023

Personalized mRNA Cancer Vaccines: Key Takeaways

We aim to bring personalized cancer vaccines into the adjuvant treatment setting for multiple cancer indications including tumors with low mutational burden and cold tumor types






Rationale:

Low tumor mass, with residual cancer cells Tumor resistance mechanisms not fully established Healthier immune system allows for functional T cell responses

Low Mutational Burden



High unmet need, not addressed by approved immunotherapies

Demonstrated ability to generate durable de novo neoantigen specific poly-epitope T cell responses in multiple cold tumor types



Strategic Outlook

HIZ	Strategy
	Planned Next- Stage
jar Sa	

COVID-191

Drive leadership in COVID-19 vaccine franchise leveraging Pfizer's global infrastructure

Advance commercial franchise into combination and nextgeneration vaccines

Immuno-oncology

Build fully integrated global organization to discover, develop and commercialize a multiproduct portfolio

Execute pivotal trials and launch multiple products from 2026 onwards

Infectious diseases

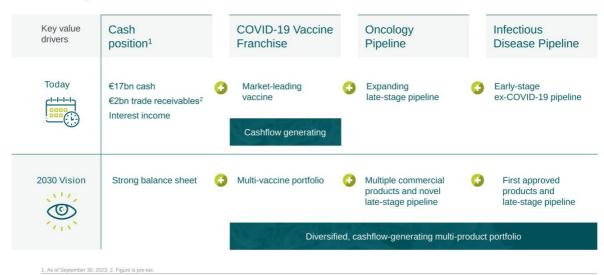
Advance pipeline of innovative mRNA prophylactic and therapeutic vaccine candidates

Initiate first late-stage development programs

1. Partnered with Pfizer

145

— Strategic Vision for 2030



Path to Sustained Long-term Growth

2023

- · Expect to be profitable if full-year 2023 revenue guidance is achieved
- ~€1bn investment in BD/M&A
- · Cash position of ~€17bn¹

2024

- · Increase oncology R&D investment in pivotal trials
- Maintain lean SG&A cost base
- · Continue active BD/M&A strategy
- Maintain strong balance sheet

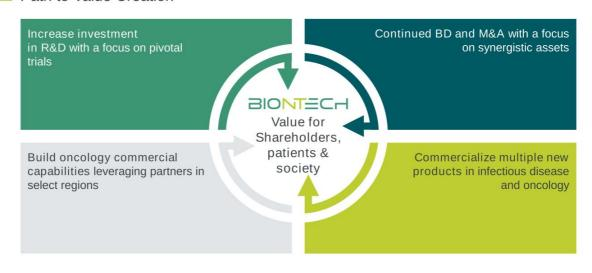
2025-2028

Goal of sustainable strategic growth through:

- · Multiple new product approvals
- Revenue growth from first oncology launches and combination vaccines
- · Profitable and cashflow positive
- · Maintain strong balance sheet

As of September 30, 2023.
 S&M = sales & marketing; BD = business development; M&A = mergers & ar

Path to Value Creation



BIONTECH BIONTECH

Innovation Series 2023

THANK YOU

Contact us at investors@biontech.de